

Visual Prompt: Who is this man? What clues do you see in how he is dressed? Predict how this image might relate to this last unit of study.

Unit Overview

Unit 4 introduces and gives you the opportunity to find out more about William Shakespeare, his society, and his language. The unit also extends your presentation skills and prepares you to collaborate with your classmates to perform scenes from one of Shakespeare's comedies, *The Taming of the Shrew*.

The Final Act

GOALS:

- To analyze and understand the relationships among setting, characterization, conflict, and plot
- To research a drama from a different time period
- To rehearse and present an engaging performance of a drama
- To revise for effective sentence variety

ACADEMIC VOCABULARY

source bibliography evaluate annotate

Literary Terms

rhythm
iambic pentameter
tableau
limerick
rhyme scheme
oral interpretation
inflection
rate
drama
free verse
alliteration

My Notes

Contents

Activities


4.1	Previewing the Unit
4.2	Shakespeare in School
4.3	Shakespeare and His Society263 Informational Text: "Shakespeare's Life," The British Library
4.4	Researching to Deepen Understanding269
4.5	Planning to Present Research271
4.6	Understanding Shakespeare's Language
Embed	ded Assessment 1: Researching and Presenting Shakespeare281
4.7	Previewing Embedded Assessment 2 and Preparing for a Performance
4.8	Play Ball: Analyzing a Game of Life285 Short Story: "The Southpaw," by Judith Viorst
4.9	Drama Games: Connecting the Mind and Body
4.10	Lear's Limericks: Playing with Rhythm and Rhyme
4.11	Planning and Presenting a Reader's Theater
4.12	A Poetic Performance

4.13	Previewing the Play	.316
4.14	Guided Reading of <i>The Taming of the Shrew</i> Drama: Excerpts from <i>The Taming of the Shrew</i> , by William Shakespeare *Film: The Taming of the Shrew, directed by Franco Zeffirelli, 1967	320
4.15	One Text, Two Perspectives *Film: The Taming of the Shrew, directed by Franco Zeffirelli, 1967	328
Embed	dded Assessment 2: Performing Shakespeare	329

Language and Writer's Craft

- Choosing Sentence Structure (4.3)
- Pronoun Usage (4.9)





^{*}Texts are not included in these materials.

Previewing the Unit

LEARNING STRATEGIES:

Think- Pair-Share, QHT, Close Reading, Marking the Text, Paraphrasing, Graphic Organizer

My Notes



Read and Discuss

This unit focuses on dramas (plays). To identify an independent reading title for this unit, gather several examples of plays that look interesting to you. Preview each text, and then decide which you want to read. Discuss your choice with a partner. Create a reading plan for the text you have chosen, including when and where you will read and how often.

Learning Targets

- Preview the big ideas and vocabulary for the unit.
- Identify and analyze the skills and knowledge needed to complete Embedded Assessment 1 successfully.

Making Connections

So far this year, you have read poetry, short stories and other narratives, news articles and informational texts, and historical letters. In this unit, you will encounter another historical text: scenes from one of William Shakespeare's comedies. In the first part of the unit, you will learn about Shakespeare and why his writing is still alive after more than 400 years. In the last part of the unit, you will study and perform a Shakespearean scene.

Essential Questions

Based on your current knowledge, how would you answer these questions?

- 1. How can research shape one's understanding of a literary text?
- 2. How is reading a text similar to and different from viewing and performing a text?

Developing Vocabulary

Use a QHT chart to sort the Academic Vocabulary and Literary Terms from the Contents page into the columns Q, H, and T. Remember that Q means you have questions about the meaning of the word because it is unfamiliar; H means you have heard of the word, so it is familiar; and T means you can teach the word to your classmates because you know it so well. One academic goal is to move all words to the T column by the end of the unit.

Unpacking Embedded Assessment 1

Read the assignment and Scoring Guide for Embedded Assessment 1.

Work collaboratively to conduct research, synthesize findings, and present a topic relating to Shakespeare and his play *The Taming of the Shrew*. Your presentation should be five minutes in length, and speaking parts should be divided equally. If possible, incorporate multimedia elements, including video and sound, into your presentation.

With your class, paraphrase the expectations from the Scoring Guide and create a graphic organizer to use as a visual reminder of the required concepts (what you need to know) and skills (what you need to do). After each activity, use this graphic to guide reflection about what you have learned and what you still need to learn in order to be successful on the Embedded Assessment.

Shakespeare in School

Learning Target

- Create and write an argument, introducing and organizing claims clearly, supporting claims with clear reasons and relevant evidence, and demonstrating an understanding of the topic.
- Participate in a class debate, evaluating other speakers' arguments to be sure their claims are supported by reasons and evidence.

Preview

In this activity, you will read an article and participate in a class debate about teaching Shakespeare in school.

Setting a Purpose for Reading

- As you read the article, mark the text using two different colors to indicate support for the pro and con sides of the controversy.
- Circle unknown words and phrases. Try to determine the meaning of the words by using context clues, word parts, or a dictionary.

ABOUT THE AUTHOR

Laura Clark is a British journalist. She is the education correspondent for the British newspaper Daily Mail.

Article

Shakespeare dumbed down in comic strips for bored pupils

by Laura Clark

- 1 Shakespeare's plays are being rewritten as comic strips for pupils who find his poetry boring, it emerged today.
- 2 Thousands of teenagers are to study cartoon versions of famous plays such as *Macbeth*, which reduce finely-crafted passages to snappy phrases.
- 3 The publishers hope the comics—illustrated by artists who have worked on the Spiderman series—will inspire disaffected readers with a love of the **Bard's** plays.
- 4 But the Queen's English Society warned that "dumbed down" versions could backfire by allowing pupils to avoid tackling the language and themes of the originals.
- 5 The firm behind the initiative, Classical Comics, will launch its first comic book plays next term.
- 6 They are targeted at older primary pupils and teenagers and have already won the backing of the National Association for the Teaching of English.
- 7 Three versions of each play will be produced to help teachers cater to children of differing literacy abilities.

LEARNING STRATEGIES:

Brainstorming, Diffusing, Marking the Text, Debating

My Note	s	



Cognates

The Spanish cognate for *comic* is cómic.

emerged: developed

bard: a poet; "the Bard" is a nickname for Shakespeare

ACTIVITY 4.2 continued

Shakespeare in School

My Notes
eventually: at some later time
genius: distinctive character or
spirit

- **8** The first uses Shakespeare's own words, the second translates them into plain English, and the third is a "quick text" version and uses as few words as possible.
 - **9** The firm hopes to print 10,000 copies of each version of its first comic play, *Henry V*.
- **10** *Macbeth* should be ready next year and there are also plans in the pipeline for *Romeo and Juliet*, as well as classic novels including *Jane Eyre* and *Great Expectations*.
- 11 The firm hopes eventually to publish comic strip versions of all Shakespeare's plays.
- 12 Dr. Bernard Lamb, chairman of the London branch of the Queen's English Society, said: "Pupils may just enjoy the cartoons and not connect it with Shakespeare and they won't be much of a contribution to education.
- 13 "I am sure they are already well-versed in cartoon characters and comic strips, so it would be good for them to get away from that and study something a bit more serious.
- 14 "A lot of the beauty of Shakespeare is in the language more than the plot.
- **15** Dr. Lamb added: "There is so much dumbing down all round. Students are unaware of what language is appropriate in different circumstances. I have had students in degree exams using 'eight' for 'ate."
- **16** But Clive Bryant, chairman of Classical Comics, insisted the shortened versions of his plays would give youngster a "leg up" to enjoying the originals.
- 17 "We want to make Shakespeare as energetic and colourful as Spiderman" he told the Times Educational Supplement.
- **18** "Teachers tell us they are desperate for something exciting to use in the classroom, but if you ask kids about Shakespeare the word they usually come back with is 'boring'.
- 19 "We're trying to break down the barriers so they can get interested."
- **20** Ian McNeilly, director of the National Association for the Teaching of English, said: "This is a fun way of getting into the stories.
- **21** "Plays are not meant to be read, but to be seen. The illustrations in these books are an easy way of following what is going on.
- 22 "The genius of Shakespeare is in the language, but for some students understanding it can be a struggle. It will be useful for teachers to have three different versions of the text."

My Notos

Second Read

- Reread the article to answer these text-dependent questions.
- Write any additional questions you have about the text in your Reader/Writer Notebook.
- 1. Craft and Structure: What does the phrase "dumbed down" mean in the title? What words in the passage give a clue to the meaning of the phrase?
- 2. **Craft and Structure:** Based on the context surrounding the word *initiative* in paragraph 5, what is its meaning? What words in the paragraph help identify its meaning?
- 3. Key Ideas and Details: What does paragraph 8 say about how the quick text will differ from the original text?
- 4. Key Ideas and Details: What does Dr. Bernard Lamb say in paragraph 12 about why it is not a good idea to use cartoon/comics to teach Shakespeare?
- 5. Knowledge and Ideas: Which evidence supports the claim that a comic book is an appropriate way to present a classic play?

Working from the Text

6. Use the frame below to write and support a claim for your side of the controversy.

Teachers [should/should not] expect students to read original versions of Shakespeare's plays because [paraphrase two reasons from the text and provide one based on personal experience].

- Reason 1:
- Reason 2:
- Reason 3:

My Nuces		

ACTIVITY 4.2 continued

Shakespeare in School

	7. Participate in a class debate. Be sure to
My Notes	 Express ideas clearly, using appropriate eye contact, adequate volume, and clear pronunciation.
	 Use evidence from the text and from personal experience to support your argument.
	 Listen to other speakers and evaluate their claims to be sure they are supported by reasons and evidence.
	Check Your Understanding
	Your classmates presented their claims in the argument and presented evidence. Write one claim that you felt was well supported by reasons and evidence. Then, write one claim that you felt was not supported by reasons and evidence. For each claim, write two reasons that helped you make your decisions.

Shakespeare and His Society

Learning Targets

- Analyze information about Shakespeare and his society in response to research questions.
- Write an explanatory text explaining research and provide basic bibliographic information about sources.
- Use varied sentence structure in writing.

Preview

In this activity, you will read an informational text and other sources to answer research questions.

Setting a Purpose for Reading

- As you read, underline words and phrases that answer the research question, Who was Shakespeare?
- Circle unknown words and phrases. Try to determine the meaning of the words by using context clues, word parts, or a dictionary.

LEARNING STRATEGIES:

Shared Reading, Diffusing, Paraphrasing, Summarizing, Note-taking, Brainstorming, Drafting

ACADEMIC VOCABULARY

When you refer to a **source** in research, you are referring to a place from which information comes or is obtained. Sources must be evaluated and cited to avoid plagiarism.

Informational Text

Shakespeare's Life

from The British Library

The Key Dates

1564 Shakespeare born in Stratford-upon-Avon.

1594 Joins Lord Chamberlain's Men. Titus Andronicus, first quarto, published.

1599 Globe playhouse built.

1603 Death of Elizabeth I. Accession of James I.

1613 Shakespeare's writing career over.

1616 Shakespeare dies in Stratford-upon-Avon.

1623 Publication of the First Folio.

1642 Civil War closes the theatres.

1660 Theatres reopen with restoration of Charles II.

1769 Garrick's Shakespeare Jubilee in Stratford-upon-Avon.

1780 Garrick's library arrives in British Museum.

1828 George III's library arrives in British Museum.

1858 Quartos purchased from Halliwell-Phillipps.

2003 93 British Library Shakespeare quartos digitised.

2009 Digital Shakespeare quarto editions completed (107 quartos in total).



Poster advertising a performance of "A Midsummer Night's Dream" by F.R. Benson's Shakespearean Company at the Globe theatre, c. 1890.

GRAMMAR & USAGE Subordinating Conjunctions

A subordinating conjunction introduces a dependent clause. Many transition words are subordinating conjunctions, such as because, although, while, since, and if. For an example of a subordinating conjunction, look at paragraph 3 on this page. Find the sentence with the word because in it. Notice how the writer uses the subordinating conjunction to signal the explanation of how the quarto got its name. In paragraph 5, the subordinating conjunction although indicates a contrast.

My Notes
regulated: controlled

copyright: the exclusive rights to a literary, artistic, or musical work

Who was William Shakespeare?

1 Shakespeare was born in Stratford-upon-Avon, Warwickshire, in 1564. Very little is known about his life, but by 1592 he was in London working as an actor and a dramatist. Between about 1590 and 1613, Shakespeare wrote at least 37 plays and collaborated on several more. Many of these plays were very successful both at court and in the public playhouses. In 1613, Shakespeare retired from the theatre and returned to Stratford-upon-Avon. He died and was buried there in 1616.

What did he write?

2 Shakespeare wrote plays and poems. His plays were comedies, histories and tragedies. His 17 comedies include *A Midsummer Night's Dream* and *The Merry Wives of Windsor*. Among his 10 history plays are *Henry V* and *Richard III*. The most famous among his 10 tragedies are *Hamlet*, *Othello*, and *King Lear*. Shakespeare's best-known poems are *The Sonnets*, first published in 1609.

What are the quartos?

3 Shakespeare's plays began to be printed in 1594, probably with his tragedy *Titus Andronicus*. This appeared as a small, cheap pamphlet called a quarto because of the way it was printed. Eighteen of Shakespeare's plays had appeared in quarto editions by the time of his death in 1616. Another three plays were printed in quarto before 1642. In 1623 an expensive folio volume of 36 plays by Shakespeare was printed, which included most of those printed in quarto.

Why are the quartos important?

4 None of Shakespeare's manuscripts survives, so the printed texts of his plays are our only source for what he originally wrote. The quarto editions are the texts closest to Shakespeare's time. Some are thought to preserve either his working drafts (his foul papers) or his fair copies. Others are thought to record versions remembered by actors who performed the plays, providing information about staging practices in Shakespeare's day.

Shakespeare in Print

- **5** By the time Shakespeare began creating his plays, the London book trade was well established and growing steadily. Printing was **regulated** by the ecclesiastical authorities and the Stationers' Company, although the regulations were not always enforced. The printers, booksellers, and publishers who ran London's book trade were almost all stationers.
- 6 Printed plays formed a very small part of the book trade. Relatively few plays got into print. They did not sell in large numbers, and were not particularly profitable. The companies of players were not necessarily reluctant to have their plays printed, but the uncertainty of profits may well have deterred publishers. The dramatists themselves were unlikely to make money from the printing of their plays. There was no law of **copyright** to protect their interests. Once a manuscript play had been sold to a publisher, and he had paid for its approval and licensing for printing, he had sole rights over the work.

7 Several of Shakespeare's plays, including Richard II and Richard III, were popular enough to be printed in several editions. From 1598, with Love's Labour's Lost, his name began to be added to their title-pages as a selling point. Scholars have long held that Shakespeare had no interest in the printing of his plays, but this is now being challenged.

Shakespeare's Theatre

- 8 Shakespeare began his career not long after the first public playhouses were established in London. His earliest plays were given at the Theatre, an open-air playhouse in Shoreditch. Many of his plays were written for the Globe, rebuilt from the timbers of the Theatre on Bankside. A number of Shakespeare's later plays were created for the very different surroundings of the indoor playhouse at Blackfriars.
- **9** Shakespeare, a player as well as a dramatist, belonged to a company of players. His company, the Lord Chamberlain's Men (from 1603 the King's Men) competed with others, notably the Admiral's Men, for audiences. Like most leading players, Shakespeare was a sharer in his company and was able to enjoy its profits. He also had to suffer its losses—for example, when the first Globe burnt down in 1613. His plays were created with his company's players in mind. Such players as the tragedian Richard Burbage and clowns like William Kemp influenced the roles within Shakespeare's plays.
- 10 Shakespeare's theatre came to an end in 1642. In that year, on the eve of the Civil War, all the playhouses were closed by order of Parliament. Those which were still structurally sound were either converted into dwellings, or demolished so that their timbers could be reused elsewhere. The players could no longer perform their plays in public.

Second Read

- Reread the informational text to answer these text-dependent questions.
- Write any additional questions you have about the text in your Reader/Writer Notebook.
- 1. **Key Ideas and Details:** What does paragraph 1 say about Shakespeare's life?
- 2. Craft and Structure: What does the word manuscript mean in paragraph 4? Which phrase in the sentence helps you understand the meaning of the word?



The Globe theatre is illustrated by Peter Jackson in this color lithograph. Shakespeare is depicted on the stage introducing his latest play to the audience in the packed open-air playhouse. The Globe could fit up to 3000 people.

dwelling: a place to live

My Notes

Shakespeare and His Society

My Notes

3. **Key Ideas and Details:** How do the details in the fourth paragraph show that the quartos are important?

4. **Craft and Structure:** Which details from the section *Shakespeare in Print* contribute to the development of the ideas in the text, and how?

Working from the Text

5. As you reread the informational text, take notes using a graphic organizer like the one below. In the left column, paraphrase, summarize, and quote information that answers the following research questions: Who was Shakespeare? What did he accomplish? When did he live? Where did he live? Why is he still known today? What was society like when Shakespeare was writing The Taming of the Shrew? In the middle column, categorize or classify the information as it relates to Shakespeare's life, his society, his plays, or his impact. In the right column, form additional research questions of interest to you.

	Information (paraphrased, summarized, or quoted)	Categories of Information (Shakespeare's life, society, plays, or impact)	New Research Questions
1			
2			

© 2018 College Board. All rights reserved.

- 6. Look at the source of the informational text. Why do you think this source is credible?
- 7. Brainstorm how you could use multimedia to clarify ideas and add interest to a presentation of this information (e.g., graphics, images, music/sound).
- 8. Writers create a **bibliography** to give full credit to the sources from which they cite information. Record basic bibliographic information for the text you read in Activity 4.2 and in this activity. Note that online information may not have a publication date, in which case use the date on which you accessed the information from the Internet.

Source 1:

Author:		
Title:		
Source:		
Date of Publication:		

Source 2:

Author:
Title:
Source:
Date of Publication:

ACADEMIC VOCABULARY

Creating a bibliography, which is a list of source materials used to prepare a research paper or presentation, is an important part of a researcher's responsibility.



Etymology

The word *cite* comes from the Latin word meaning "to set in motion." Cite has come to mean "to quote or refer to."

Му	Notes
----	-------



INDEPENDENT **READING LINK**

Read and Research

Search for an informational text that gives information about the author of the play that you are reading independently. Take notes on the reading and then write a paragraph about whether or not you think the source is credible.

My Notes

Language and Writer's Craft: Sentence Structure

Writers use a variety of sentence types to indicate their particular style, to keep the reader's interest, and to convey ideas most effectively.

Sentence Type	Definition	Example
Simple	A simple sentence has one independent clause (a subject-verb combination).	Shakespeare wrote plays and poems.
Compound	A compound sentence contains two independent clauses joined by a semicolon or by <i>and</i> , <i>or</i> , <i>nor</i> , <i>for</i> , <i>but</i> , or <i>yet</i> and a comma.	Scholars have long held that Shakespeare had no interest in the printing of his plays, but this is now being challenged.
Complex	A complex sentence contains an independent clause and a dependent clause (often signaled by a marker such as because, while, although, unless, until, etc.).	By the time Shakespeare began creating his plays, the London book trade was well established and growing steadily.

As you write and revise your writing, choose the type of sentence that is most appropriate for the ideas you want to communicate. Also, be sure to use a variety of sentence types to make your writing more interesting and engaging to readers.

PRACTICE Write one simple, one compound, and one complex sentence about Shakespeare's career.

Check Your Understanding

Quickwrite: Write what you found most interesting about Shakespeare in your Reader/Writer Notebook. Tell how you learned that information.

Writing to Sources: Explanatory Text

Write an essay that explains what you learned about Shakespeare through research. You will use this essay to present the information to the class. In your essay, be sure to:

- Establish a controlling idea.
- Organize information by classifying or categorizing the information with headings.
- Provide relevant information and bibliographic information about sources.
- Use academic vocabulary and/or literary terms to maintain a consistent formal style and tone.
- Use transitions and a variety of sentence types to keep readers engaged.
- Provide a strong conclusion that follows from the information presented.

Researching to Deepen Understanding

Learning Targets

- Research additional information about Shakespeare and his society using multiple print and digital sources that have been evaluated for their credibility.
- Write an explanatory text integrating information gained through research.

Conducting Research

1. Use your notes from the previous activity to help you brainstorm ideas for research.

Topics to Research:

2. Select a research topic and work collaboratively in your expert groups to develop thoughtful questions to guide your research.

Research Questions:

- 3. Identify potential sources (print and/or online).
 - Which sources are best for your topic?
 - Where can you find them?
- 4. Evaluate your sources by determining their credibility and usefulness.
 - Can you trust the source of information? Why or why not?
 - How does the source address your research question(s)?
- 5. Use reading strategies to make meaning of the informational texts.
 - Which strategies work best for you when you read informational texts?
 - What will you do if you do not understand the reading?
- 6. Take notes using a double-entry journal. In the left column, paraphrase, summarize, and quote information that answers your research questions. In the right column, form a response to the information (statements and/or questions). Think about the following:
 - When should you paraphrase or summarize?
 - When should you directly quote?
 - What makes an effective response?

LEARNING STRATEGIES:

Brainstorming, Collaborative Discussion, Diffusing, Marking the Text, Paraphrasing, Summarizing, Note-taking, Drafting

My No	ites	

ACADEMIC VOCABULARY

When you evaluate, you examine and judge carefully in order to determine the value of something, such as an idea, a comment, or a source.



INDEPENDENT READING LINK

Read and Research

In order to practice identifying sources, plan a research project about the play you are reading independently. Find several sources that contain information on the play. The sources could be reviews. critiques, or informational articles. Evaluate each source for credibility and write several sentences about why each source would be appropriate for your research project.

My Notes	

- 7. Print, copy, and/or record multimedia sources to clarify ideas and add interest to your presentation (e.g., graphics, images, music/sound).
 - Where can you find effective multimedia sources?
 - How will the selected multimedia sources support your audience's understanding of key information about your topic?
- 8. Record basic bibliographic information for each of your sources (author, title, source, date of publication, type: print or online) on note cards or in your Reader/Writer Notebook.

Source #:

- 9. Continue to research until you thoroughly answer your research questions.
 - Have you learned enough about your topic to create a presentation and communicate your ideas to an audience?
 - Do you feel confident answering questions about your topic?

Check Your Understanding

Quickwrite: Explain why you feel you have learned enough about your topic through your research to create a presentation and communicate your ideas to an audience.

Writing to Sources: Explanatory Text

Explain what you have learned about Shakespeare through research. Be sure to:

- Write to answer your research questions by drawing on several sources.
- Assess the credibility of your sources and provide bibliographic information for each of the sources you choose.
- Provide relevant information and examples from multiple sources, making sure to quote or paraphrase information to avoid plagiarism.
- Use academic vocabulary and/or literary terms to maintain a consistent and formal style and tone.
- Revise as needed to improve the organization of ideas and to add transitions and/or to use a variety of sentence types.

Learning Targets

- Synthesize research about Shakespeare and his society.
- Create a multimedia presentation on Shakespeare and his society.
- 1. Present your information in your jigsaw group, and listen to comprehend while others present. Use your written response from the previous activity to guide your presentation about your topic.

When you are the speaker:

- Come to the discussion prepared.
- Use appropriate eye contact, adequate volume, and clear pronunciation.
- Form and respond to specific questions relating to the topic under discussion.

When you are the listener:

- Take notes and ask questions for clarification after each speaker presents in order to understand their ideas.
- Challenge your group to explore ideas and think about the topic on a deeper level.
- Evaluate the strength of ideas to provide constructive feedback and offer suggestions to strengthen ideas when necessary.
- 2. Work collaboratively in your jigsaw group to synthesize information by putting different pieces of your research together to form a coherent whole. Use the questions below to guide the process:
 - What conclusion(s) can you draw about Shakespeare and his society?
 - How can you organize and sequence (order) your information to make your conclusions clear to others (e.g., use headings and transitions). Use the mapping strategy to show your thinking.
 - How can you use multimedia and/or visual displays to clarify ideas and add interest?

LEARNING STRATEGIES:

Collaborative Discussion, Note-taking, Mapping



The word *collaborate* contains the Latin root *labor*, meaning "work" and the prefix co- or col- meaning "together" or

"with." Knowing the Latin root *labor* can also help you understand the meaning of the word *elaboration* (the process of working something out in detail). Knowing the Latin prefix col- can also help you understand the meaning of collect (to gather together).

LEARNING STRATEGIES:

Summarizing, Collaborative Discussion, Chunking, Diffusing, Marking the Text, Note-taking, Drafting

ACADEMIC VOCABULARY

When you **annotate** (*verb*) or make **annotations** (*noun*), you are writing notes to explain or present ideas that help you and others understand a text.



Cognates

My Notes

The Spanish cognate for *annotate* is *anotar*.

immense: huge

Learning Target

- Explain unique aspects of Shakespeare's language (orally and in writing).
- Annotate an essay to identify details that convey the central idea.

Preview

In this activity, you will read an essay and think about the central idea.

Setting a Purpose for Reading

- As you read the essay, underline words and phrases that tell what is unique and challenging about Shakespeare's language.
- Annotate and highlight unknown words and phrases. Try to determine the meaning of the words by using context clues, word parts, or a dictionary.

ABOUT THE AUTHORS

Barbara A. Mowat is director of academic programs at the Folger Shakespeare Library, executive editor of *Shakespeare Quarterly*, chair of the Folger Institute, and author of *The Dramaturgy of Shakespeare's Romances* and of essays on Shakespeare's plays and on the editing of the plays. Paul Werstine is professor of English at King's University College at The University of Western Ontario, Canada. He is general editor of the New Variorum Shakespeare and author of many papers and articles on the printing and editing of Shakespeare's plays.

Essay

"Reading Shakespeare's Language" The Taming of the Shrew

by Barbara A. Mowat and Paul Werstine (editors)

1 For many people today, reading Shakespeare's language can be a problem—but it is a problem that can be solved. [It requires] developing the skills of untangling unusual sentence structures and of recognizing and understanding poetic compressions [combining], omissions [cutting], and wordplay. And even those skilled in reading unusual sentence structures may have occasional trouble with Shakespeare's words. Four hundred years have passed between his speaking and our hearing. Most of his immense vocabulary is still in use, but a few of his words are not, and, worse, some of his words now have meanings quite different from those they had in the sixteenth century. When reading on one's own, one must do what each actor does: go over the lines (often with a dictionary close at hand) until the puzzles are solved and the lines yield up their poetry and the characters speak in words and phrases that are, suddenly, rewarding and wonderfully memorable.

Shakespeare's Words

- 2 Some words are strange not because of the changes in language over the past centuries but because these are words that Shakespeare is using to build a dramatic world that has its own space and time. In the opening scenes of the main body of the play, the setting in Italy and the story's focus on wooing are created through repeated [local references and phrases].
- 3 The most problematic words are those that we still use but that we use with a different meaning. The word heavy has the meaning of "distressing," brave where we would say "splendid," *idle* where we would say "silly," and *curst* where we would say "bad-tempered." Such words will be explained in the notes to the text, but they, too, will become familiar as you continue to read Shakespeare's language.

Shakespearean Wordplay

- 4 Shakespeare plays with language so often and so variously that entire books are written on the topic. Here we will mention only two kinds of wordplay, puns and metaphors. A pun is a play on words that sound the same but that have different meanings. The first scene between Kate and Petruchio (2.1.190-293) is built around a whole series of puns, beginning with puns on the name Kate. In all of Shakespeare's plays, one must stay alert to the sounds of words and to the possibility of double meanings. In The Taming of the Shrew, many scenes are funny only if we hear the puns.
- 5 A metaphor is a play on words in which one object or idea is expressed as if it were something else, something with which it shares common features. The Taming of the Shrew is not rich in metaphoric language, but metaphor is used in a powerful and significant way.

Shakespeare's Sentences and Syntax

- 6 In an English sentence, meaning is quite dependent on the place given each word. "The dog bit the boy" and "The boy bit the dog" mean very different things, even though the individual words are the same. [Therefore,] unusual arrangements of words can puzzle a reader. Shakespeare frequently shifts his sentences away from "normal" English arrangements-often to create the rhythm he seeks, sometimes to use a line's poetic rhythm to emphasize a particular word, sometimes to give a character his or her own speech patterns or to allow the character to speak in a special way.
- 7 In reading for yourself, do as the actor does. That is, when you become puzzled by a character's speech, check to see if words are being presented in an unusual sequence. Look first for the placement of the subject and the verb. Shakespeare often places the verb before the subject (e.g., instead of "He goes," we find "Goes he"). More problematic is Shakespeare's frequent placing of the object before the subject and verb. "For how I firmly am resolved you know" (1.1.49), where the normal sentence order would be: "For you know how I am firmly resolved.") Inversions (words in reversed order) serve primarily to create the poetic rhythm of the lines, called iambic pentameter.
- 8 Often in his sentences words that would normally appear together are separated from each other. (Again, this is often done to create a particular rhythm or to stress a particular word.)

wooing: seeking affection

Literary Terms

Rhythm is the pattern of stressed and unstressed syllables in spoken or written language, especially in poetry.

Literary Terms

lambic pentameter is the most common meter (rhythm) in English verse (poetry). It consists of a line ten syllables long that is accented (stressed) on every second beat. An iamb consists of two syllables (an unstressed followed by a stressed). Think of an iamb as a heartbeat: ker-THUMP. Each line written in iambic pentameter contains five heartbeats.

emphasize: to stress



WORD CONNECTIONS

Cognates

The Spanish cognate for *rhythm* is ritmo.

ACTIVITY 4.6 continued

Understanding Shakespeare's Language

My Notes

Implied Stage Action

9 Finally, in reading Shakespeare's plays you should always remember that what you are reading is a performance script. The dialogue is written to be spoken by actors who, at the same time, are moving, gesturing, picking up objects, weeping, shaking their fists. Some stage action is described in what are called "stage directions"; some is suggested within the dialogue itself. Learn to be alert to such signals as you stage the play in your imagination.

[Conclusion]

10 It is immensely rewarding to work carefully with Shakespeare's language so that the words, the sentences, the wordplay, and the implied stage action all become clear—as readers for the past [five] centuries have discovered. The joy of being able to stage one of Shakespeare's plays in one's imagination, to return to passages that continue to yield further meanings (or further questions) the more one reads them—these are pleasures that certainly make it worth considerable effort to "break the code" of Elizabethan poetic drama and let free the remarkable language that makes up a Shakespeare text.

Second Read

- Reread the essay to answer these text-dependent questions.
- Write any additional questions you have about the text in your Reader/Writer Notebook.
- 1. **Craft and Structure:** How does the first paragraph of the essay classify the challenging parts of Shakespeare's language into *syntax* and *diction?* How does this contribute to the development of ideas in the essay?

- 2. **Key Ideas and Details:** How is the idea that some of Shakespeare's words are no longer used the same way illustrated in the third paragraph?
- 3. **Craft and Structure:** What is the connotative meaning of the word *puzzled* in paragraph 7?

_	_
	1
9	1
1	>
- 5	_
-	1
5000	7
-	4
3	•
ľ	
- Palato	ſ
4	-
ے	Ξ
2	-
.:	=
3	_
Ξ	-
<	1
	ſ
_	_
3	-
ı	
•	
(c
•	
-	_
	1
,	Ξ
3	-
•	1
=	
-	ŕ
ď	_
2010 601	-
^	,
~	^
4	_
c	3
č	
٠	2
(٦
6	ರ

4. Knowledge and Ideas: What claim does the author make in the conclusion? What reasons and evidence does the author use to support the claim?	My Notes
Working from the Text	
5. Summarize the key information by answering each of the following questions:What did you learn about Shakespeare's diction (word choice)?	
mat and you team assure shakespeare s diction (word choice).	
 What did you learn about Shakespeare's syntax (sentence structures)? 	
 What did you learn about implied stage action? 	
	-

© 2018 College Board. All rights reserved.

My Notes	
	_
	_
	_
	_
	_
	_
	-
	_
	_
	_
	-
	-
	-
	-
	_

Analyzing Shakespeare's Language

6. Following are types of figurative language and words that are rhetorical devices. Your teacher will assign a word to you. Create and present a Word Wall card for your assigned poetic or rhetorical device to guide analysis of Shakespeare's language. You may need to consult references to find examples or create your own original examples.

Language Type	Definition
Types of Figurative Language	Imaginative language that is not meant to be interpreted literally
Hyperbole	extreme exaggeration used for emphasis, often used for comic effect
Simile	a comparison between two unlike things using the word <i>like</i> or <i>as</i> (X is <i>like</i> Y).
Metaphor	a comparison between two unlike things in which one thing is said to be another $(X = Y)$
Personification	a kind of metaphor that gives objects or abstract ideas human characteristics
Pun	the humorous use of a word or words to suggest another word with the same sound but a different meaning
Types of Rhetorical Devices	A rhetorical device is a use of language that is intended to have an effect on its audience.
Rhetorical Question	a question asked to emphasize a point or create an effect; no answer is expected
Parallel Structure	using the same pattern of words (words, phrases, or clauses) to show that two or more ideas have the same level of importance
Repetition	key words or phrases that are repeated for emphasis or effect

Sample Word Wall card:



an exaggeration for effect (Definition)

I could sleep for days. (Example 1)
I can't live without you. (Example 2)
You are breaking my heart. (Example 3)

	20120202	
	_	_
	_	-
	•	•
	2010 2010	_
- 1	n	п
	•	٦
	ς.	-
- 1	c	٥
٠.	ä	6
	_	`
- (L	2

Check Your Understanding Choose one type of figurative language or rhetorical device confusing. Explain how you came to understand it.	that you found My Notes
7. Following are quotations from some of Shakespeare's n collaboratively in your expert group to analyze your ass the text when necessary using a Shakespearean diction to indicate specific examples of Shakespeare's use of displacements.	igned quotes. Diffuse ary, and mark the text
rhetorical devices. Model Analysis	
"The King's name is a tower of strength."	metaphor; just saying the King's name creates a sense of strength
"Yet I do fear thy nature; It is too full o' the milk of human kindness."	metaphor; he is naturally kind hearted
Group 1	
Sonnet 18: "Shall I compare thee to a summer's day? Thou art more lovely and more temperate:"	
<i>Hamlet:</i> "I will speak daggers to her, but use none." (Act III, Scene II)	
<i>Hamlet:</i> "When sorrows come, they come not single spies, but in battalions." (Act IV, Scene V)	
As You Like It: "All the world's a stage, and all the men and women merely players. They have their exits and their entrances; And one man in his time plays many parts." (Act II, Scene VII)	
The Taming of the Shrew: "Out of the jaws of death." (Act III, Scene IV)	

ACTIVITY 4.6 continued

Understanding Shakespeare's Language

Group 2

Romeo and Juliet: "It is the east, and Juliet is the sun." (Act II, Scene II)	
Romeo and Juliet: "It seems she hangs upon the cheek of night like a rich jewel in an Ethiope's ear." (Act I, Scene V)	
Romeo and Juliet: "See, how she leans her cheek upon her hand! O that I were a glove upon that hand, that I might touch	
that cheek!" (Act II, Scene II)	
The Merchant of Venice: "But love is blind, and lovers cannot see."	
Measure for Measure: "Our doubts are traitors, and make us lose the good We oft might win, by fearing to attempt." (Act I, Scene IV)	

Group 3

King Henry IV, Part II: "He hath eaten me out of house and home." (Act II, Scene I)	
Richard III: "Now is the winter of our discontent / Made glorious summer by this sun of York;"	
Julius Caesar: "Friends, Romans, countrymen, lend me your ears; I come to bury Caesar, not to praise him." (Act III, Scene II)	
Julius Caesar: "A dish fit for the gods." (Act II, Scene I)	
Julius Caesar: "Cowards die many times before their deaths; / "The valiant never taste of death but once." (Act II, Scene II)	

Group 4

All quotes from Macbeth:	
"There's daggers in men's smiles." (Act II, Scene III)	
"All the perfumes of Arabia will not sweeten this little hand." (Act V, Scene I)	
"When shall we three meet again? In thunder, lightning, or in rain? When the hurlyburly's done, When the battle's lost and won." (Act I, Scene I)	
"If chance will have me king, why, chance may crown me." (Act I, Scene III)	
"Look like the innocent flower, but be the serpent under 't." (Act I, Scene V)	

Group 5

Macbeth: "Out, out, brief candle! Life's but a walking shadow, a poor player That struts and frets his hour upon the stage And then is heard no more" (Act V, Scene V)	
King Lear: "How sharper than a serpent's tooth it is To have a thankless child!" (Act I, Scene IV)	
Othello: "I will wear my heart upon my sleeve" (Act I, Scene I)	
Twelfth Night: "Be not afraid of greatness: some are born great, Some achieve greatness and some have greatness Thrust upon them." (Act II, Scene V)	
Titus Andronicus: "These words are razors to my wounded heart." (Act I, Scene I)	

ACTIVITY 4.6 continued

Understanding Shakespeare's Language

My Notes

8. Present your analysis in your jigsaw group. Listen to comprehend and take notes while others present.

When you are the speaker:

- Come to the discussion prepared.
- Use appropriate eye contact, adequate volume, and clear pronunciation.
- Form and respond to specific questions relating to the topic under discussion.

When you are the listener:

- Understand ideas by taking notes and asking questions for clarification after each speaker presents.
- Explore ideas by challenging your group to think about the topic on a deeper level.

Writing to Sources: Explanatory Text

Explain what you learned about Shakespeare's use of language. Include information that describes Shakespeare's use of figurative language, word relationships, and nuances in word meaning. Be sure to:

- Establish a controlling idea.
- Provide relevant information and examples.
- Use academic vocabulary and/or literary terms in your writing to maintain a consistent and formal style and tone.
- Include transitions and a variety of sentence types.

Revise as needed to add transitions and replace simple sentences with a variety of sentence types.



Independent Reading Checkpoint

Write a comparison of the use of language in the play you are reading independently to Shakespeare's use of language.

Researching and Presenting Shakespeare

ASSIGNMENT

Work collaboratively to conduct research, synthesize findings, and present a topic relating to Shakespeare and his play The Taming of the Shrew. Your presentation should be five minutes in length, and speaking parts should be divided equally. If possible, incorporate multimedia elements, including video and sound, into your presentation.

Planning and Prewriting: Take time to make a plan for generating ideas and research questions.	 How will you select a topic related to Shakespeare and the comedy <i>The Taming of the Shrew?</i> What questions will guide your research? How will you ensure that each group member is researching a different aspect of your topic?
Researching: Gather information from a variety of relevant sources.	 Where can you find sources, and how can you tell that the sources are relevant and useful? How will you take notes by paraphrasing information and recording bibliographic information? How will you use research to gather visuals and other multimedia?
Preparing and Creating: Organize talking points and create a multimedia presentation.	 What strategy will you use to organize information? How will you be sure that ideas are presented clearly with an introduction, transitions, and a conclusion? How will you integrate multimedia and visuals to clarify and add interest?
Evaluating and Rehearsing: Create opportunities to review and rehearse your presentations.	 When can you present to a group of your peers to get feedback and suggestions for improvement? How can the Scoring Guide help you evaluate how well prepared you are to meet the requirements of the assignment?
Speaking and Listening: Participate effectively as both a presenter and audience member.	 How will you use volume, eye contact, and pronunciation to engage your audience? How will you take notes during the other students' presentations?

Reflection

After completing this Embedded Assessment, think about how you went about accomplishing this task, and respond to the following questions:

- What did you learn about Shakespeare and his times that will help you understand the play The Taming of the Shrew?
- Which of the class presentations were the most engaging, and why?



Use a presentation tool such as PowerPoint or Prezi to organize the multimedia and visual aspects of your presentation.

SCORING GUIDE

Scoring Criteria	Exemplary	Proficient	Emerging	Incomplete
Ideas	The presentation • supports a clearly focused main idea with relevant descriptions, facts, and details synthesized from a variety of sources • includes a correct and complete bibliography or works cited page.	The presentation • supports a main idea with sufficient descriptions, facts, and details synthesized from multiple sources • includes a bibliography or works cited page that follows a standard format.	The presentation • has an unclear, unfocused, or insufficiently supported main idea; may rely too heavily on a single source for information • includes a partial or inaccurate bibliography or works cited page.	The presentation • does not include a main idea or shows little or no evidence of research • lacks a bibliography or works cited page.
Structure	The presentation demonstrates strong evidence of collaboration sequences ideas effectively, including an engaging introduction, clear headings, smooth transitions, and a logical conclusion integrates a variety of multimedia to enhance ideas.	The presentation • demonstrates adequate evidence of collaboration • sequences ideas logically, including an introduction, headings, transitions, and a concluding section/statement • uses multimedia to clarify ideas and add interest.	The presentation • demonstrates uneven or ineffective collaboration • uses flawed sequencing; may lack one or more of the following: an introduction, headings, transitions, and a concluding section/statement • uses multimedia ineffectively.	The presentation • demonstrates a failure to collaborate • has little or no discernable structure • lacks multimedia support.
Use of Language	The presenter uses effective eye contact, volume, pacing, and clarity demonstrates command of the conventions of standard English grammar, usage, and language, including a variety of syntax maintains a consistently formal style and tone, including the consistent use of academic vocabulary and literary terms.	The presenter uses appropriate eye contact, volume, and pronunciation demonstrates adequate command of the conventions of standard English grammar, usage, and language, including a variety of syntax maintains a generally formal style and tone, including the use of some academic vocabulary or literary terms.	The presenter • uses eye contact, volume, and pronunciation unevenly • demonstrates partial command of the conventions of standard English grammar, usage, and language; uses little variety of syntax • maintains an inconsistently formal style and/or tone and uses limited academic vocabulary or literary terms.	The presenter uses flawed or ineffective speaking skills makes frequent errors in standard English grammar, usage, and language uses an inappropriate style and/or tone.

© 2018 College Board. All rights reserved.

Previewing Embedded Assessment 2 and Preparing for a Performance

Learning Targets

- Identify the knowledge, skills, and vocabulary needed to complete Embedded Assessment 2 successfully.
- Preview and practice the skills needed for a class performance.

Making Connections

In the first part of this unit you learned how to do research, and you presented your research on a topic related to Shakespeare's The Taming of the Shrew. In the second part of the unit, you will learn how to perform a scene from a literary work.

Essential Questions

Reflect on your understanding of the first Essential Question. How can research shape one's understanding of a literary text? How would you answer that guestion at this point in the unit?

Developing Vocabulary

1. Resort the following Academic Vocabulary and Literary Terms using the

Academic Vocabulary	Literary Terms		
source	rhythm		
bibliography	iambic pentameter		
evaluate			

Q (unfamiliar)	H (familiar)	T (very familiar)
		<u>i</u>

- 2. Compare this sort with your original sort. How many words have changed category? How many have stayed the same?
- 3. Select a word from the chart and write a concise statement about your learning. How has your understanding of the word changed over the course of this unit?

LEARNING STRATEGIES:

QHT, Close Reading, Paraphrasing, Graphic Organizer

My Notes	,	

ACTIVITY 4.7 continued

Previewing Embedded Assessment 2 and Preparing for a Performance

My Notes

Unpacking Embedded Assessment 2

Read the assignment for Embedded Assessment 2: Performing Shakespeare.

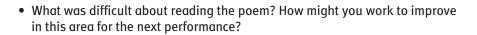
Work collaboratively to prepare and present a Reader's Theater performance of a scene from Shakespeare's play *The Taming of the Shrew*. Your performance should have a clear beginning, middle, and end.

Work with your class to paraphrase the expectations and create a graphic organizer to use as a visual reminder of the required concepts (what you need to know) and skills (what you need to do). Copy the graphic organizer for future reference. After each activity, use this graphic to guide reflection about what you have learned and what you still need to learn in order to be successful on the Embedded Assessment.

Quickwrite beginning of		standing of	Shakespear	e changed s	since the

Performance Practice

- 5. Choose a poem that you like or that your teacher suggests. Read the poem several times to yourself and then read it aloud to your classmates. Reflect on the experience by answering the following questions:
 - What was enjoyable about reading the poem?





Read and Research

To support your learning in the second half of the unit, identify another play that looks interesting to you. You might choose a play by William Shakespeare as a way to become familiar with Shakespeare's work and language. Discuss your choice with a partner. Create a reading plan for the text you have chosen.

Play Ball: Analyzing a Game of Life

Learning Targets

- Explain how a text's structure contributes to the development of the theme in a written response.
- Analyze an author's use of diction to create meaning and tone.

Preview

In this activity, you will read a short story and think about the theme.

Setting a Purpose for Reading

- As you read the short story, underline words and phrases that suggest emotion.
- Draw a star next to any evidence that the characters' attitudes are changing.
- Circle unknown words and phrases. Try to determine the meaning of the words by using context clues, word parts, or a dictionary.

ABOUT THE AUTHOR

Judith Viorst is a journalist and an author who writes fiction and nonfiction for both adults and children. Her well-known and loved children's classic *Alexander and the Terrible, Horrible, No Good, Very Bad Day* and its sequels are based on the adventures of her own three sons.

Short Story



by Judith Viorst

Inning 1

Dear Richard,

Don't invite me to your birthday party because I'm not coming. And give back the Disneyland sweatshirt I said you could wear. If I'm not good enough to play on your team, I'm not good enough to be friends with.

Your former friend,

Ianet

P.S. I hope when you go to the dentist he finds 20 cavities.

LEARNING STRATEGIES:

Previewing, Predicting, Marking the Text, Summarizing, Collaborative Discussion, Close Reading, Rereading, Brainstorming, Drafting



WORD CONNECTIONS

Etymology

The word southpaw is baseball slang for a left-handed pitcher. Originally baseball diamonds were laid out with home plate to the west, so left-handed pitchers' pitching arms would be facing south when they stood on the pitching mound.

My Notes		

Play Ball: Analyzing a Game of Life

My Notes

Dear Janet,

Here is your stupid Disneyland sweatshirt, if that's how you're going to be. I want my comic books now—finished or not. No girl has ever played on the Mapes Street baseball team, and as long as I'm captain, no girl ever will.

Your former friend,

Richard

P.S. I hope when you go for your checkup you need a tetanus shot.

Inning 2

Dear Richard,

I'm changing my goldfish's name from Richard to Stanley. Don't count on my vote for class president next year. Just because I'm a member of the ballet club doesn't mean I'm not a terrific ballplayer.

Your former friend,

Janet

P.S. I see you lost your first game 28-0.

Dear Janet,

I'm not saving any more seats for you on the bus. For all I care you can stand the whole way to school. Why don't you just forget about baseball and learn something nice like knitting?

Your former friend,

Richard

P.S. Wait until Wednesday.

Inning 3

Dear Richard,

My father said I could call someone to go with us for a ride and hot-fudge sundaes. In case you didn't notice, I didn't call you.

Your former friend,

Janet

P.S. I see you lost your second game, 34–0.

Dear Janet,

Remember when I took the laces out of my blue-and-white sneakers and gave them to you? I want them back.

Your former friend,

Richard

P.S. Wait until Friday.

My Notes

Inning 4

Dear Richard,

Congratulations on your unbroken record. Eight straight losses, wow! I understand you're the laughing stock of New Jersey.

Your former friend,

Janet

P.S. Why don't you and your team forget about baseball and learn something nice like knitting maybe?

Dear Janet,

Here's the silver horseback riding trophy that you gave me. I don't think I want to keep it anymore.

Your former friend,

Richard

P.S. I didn't think you'd be the kind who'd kick a man when he's down.

Inning 5

Dear Richard.

I wasn't kicking exactly. I was kicking back.

Your former friend,

Ianet

P.S. In case you were wondering, my batting average is .345.

Dear Janet,

Alfie is having his tonsils out tomorrow. We might be able to let you catch next week.

Richard

Inning 6

Dear Richard, I pitch.

Janet

Dear Janet,

Joel is moving to Kansas and Danny sprained his wrist. How about a permanent place in the outfield?

Richard

Play Ball: Analyzing a Game of Life

My Notes

Inning 7

Dear Richard, I pitch.

Janet

Dear Janet,

Ronnie caught the chicken pox and Leo broke his toe and Elwood has these stupid violin lessons. I'll give you first base, and that's my final offer.

Richard

Inning 8

Dear Richard,

Susan Reilly plays first base, Marilyn Jackson catches, Ethel Kahn plays center field, I pitch. It's a package deal.

Janet

P.S. Sorry about your 12-game losing streak.

Dear Janet,

Please! Not Marilyn Jackson.

Richard

Inning 9

Dear Richard,

Nobody ever said that I was unreasonable. How about Lizzie Martindale instead?

Janet

Dear Janet,

At least could you call your goldfish Richard again?

Your friend,

Richard

Second Read

- Reread the short story to answer these text-dependent questions.
- Write any additional questions you have about the text in your Reader/Writer Notebook.
- 1. **Craft and Structure:** How does the author develop the point of view of this story?

reserved.	
riahts	
Board, All	
018 College	-6
© 20	

2. Key Ideas and Details: What is the main idea of the section Inning 2? Which details in this section support the main idea?	My Notes
 Key Ideas and Details: How is Richard's baseball team doing in <i>Inning 4?</i> Support your answer with text evidence. 	
4. Key Ideas and Details: Which sentence in <i>Inning 5</i> shows that Richard is changing his mind?	
changing his mina:	
5. Key Ideas and Details: In <i>Inning 9</i> , how can you tell that Richard's tone has	
changed since the beginning of the story?	
	-
	-

Play Ball: Analyzing a Game of Life

Working from the Text Literacy Center Reading

For this activity, you will analyze the story and participate in collaborative work and discussion.

GRAMMAR & USAGE Adjectives and Predicate Adjectives

An adjective describes a noun or a pronoun and answers the questions what kind, which one, how many, or how much. Using adjectives with different levels of intensity can change the tone of writing. In Inning 4 of "The Southpaw," the author's use of the adjective *unbroken* strengthens the mocking tone of the note. Predicate adjectives are adjectives that follow the verb *to be* or linking verbs, as in this sentence in Inning 9: Nobody ever said that I was

unreasonable. Unreasonable is

a predicate adjective, following

the linking verb was. When

reading, notice the way the

author uses adjectives and

predicate adjectives that have

tone he or she is trying to set.

the appropriate intensity for the

GRAMMAR & USAGE Adverbs

An adverb answers the question how or in what way. The suffix -ly may be added to adjectives to form adverbs. Look for the adverb exactly in Inning 5 of "The Southpaw." It tells in what way Janet was kicking. Adverbs can also be used to help set a desired tone in writing. Notice how the author uses adverbs with verbs to help communicate the desired tone.

First Base: Use precise adjectives to describe tone.

You might say that the two characters in "The Southpaw" express a *mad* or *angry* tone in the first half of the story, but these words are not precise. Reread your assigned letters (see below) and discuss each letter's tone with your group members. Using classroom resources such as a thesaurus, tone list, and Word Wall, brainstorm a list of synonyms for the identified tone and order them from least intense to most intense. Then, agree upon and record a precise adjective in the My Notes section next to each assigned letter. Leave your brainstorming notes for other groups to use as a resource.

Group 1: Letters 1–4 Group 2: Letters 13–18 Group 3: Letters 9–12 Group 4: Letters 5–8

Note: Groups 1, 3, and 4 should first review the previous responses and revise to identify a more accurate or precise tone.

Second Base: Use adverbs to communicate tone.

Adverbs can also describe a character's tone. Next to each character's name in your assigned letters, record a verb and precise adverb that capture the writer's emotions. For example, a character could <u>state proudly</u>, <u>demand angrily</u>, or <u>explain regretfully</u>. Use classroom resources such as a dictionary, adverb list, or Word Wall to expand your options.

Group 1: Letters 5–8 Group 2: Letters 1–4 Group 3: Letters 13–18 Group 4: Letters 9–12

Third Base: Summarize the point of view.

Reread your assigned letters (see below). In the My Notes section, concisely summarize each set of notes by explaining each character's point of view and how it is created.

Group 1: Letters 9–12 Group 2: Letters 5–8 Group 3: Letters 1–4 Group 4: Letters 13–18

<u>Note</u>: Groups 2, 3, and 4 should first review the previous responses and revise if they can write a more accurate or concise summary.

Home Base: Make a connection between conflict and plot.

Think of the exchange of letters in the story as a baseball scoreboard. The first two letters between Janet and Richard are Inning 1, letters 3 and 4 are Inning 2, and so on.

For each pair of assigned letters, decide who "wins" the argument. Write a "1" in his or her box and a "0" in the other character's box. Explain your thinking in the My Notes section, and discuss the connection between conflict and plot.

My Notes

	Inning 1	Inning 2	Inning 3	Inning 4	Inning 5	Inning 6	Inning 7	Inning 8	Inning 9
	(1–2)	(3–4)	(5–6)	(7–8)	(9–10)	(11–12)	(13–14)	(15–16)	(17–18)
Janet									
Richard									

Group 1: Letters 13–18 Group 3: Letters 5-8 Group 2: Letters 9–12 Group 4: Letters 1-4

CL 1	\/		1.
(heck	Your	Understo	าทสเทส
CIICCIX	I Uui	Ollucist	anunng

It should now be clear that writers of literary texts purposefully use structure and language to develop a story. Describe how this story unfolds and how the two characters change as they resolve their conflict. How does the tone change with each set of letters?	
	_
	-
	_

Writing to Sources: Explanatory Text

Think about the characters, conflict, and plot.

Explain the theme of the story, and identify the details that show the theme. Be sure to:

- Establish a central idea.
- Support the central idea with textual evidence from the story (relating to characters, conflict, and/or plot) and thoughtful analysis.
- Use precise diction (e.g., specific literary terms) to create a formal tone.

Drama Games: Connecting the Mind and Body

LEARNING STRATEGIES:

Drama Games, Rehearsal, Brainstorming, Role Playing



Pantomime contains the Greek root mime, meaning "mimic," and the prefix pan, meaning "all" or "entirely." Knowing the Greek root mime can also help you understand the meaning of the word mimetic (characterized by imitation). Knowing the Greek prefix pan- can also help you understand the meaning of the word panacea (a remedy for all disease or ills).

My Notes

Literary Terms

A **tableau** is a purposeful arrangement of characters frozen as if in a painting or a photograph. The arrangement should convey information about the characters and their relationships.

Learning Target

• Collaborate and perform a series of drama games to explore how tone, facial expressions, eye contact, and other elements contribute to the overall success of a performance.

Introducing the Strategy: Drama Games

Games can be a fun way to learn. Drama games are a form of role playing. Performing a role helps you make meaning of a text and understand it from the viewpoint of both a reader and a performer. Drama games require imagination, teamwork, and rehearsal. They also require a sharing of ideas to help make a text come alive in a visual way.

Game 1: Accept-Change-Pass

- 1. Stand up and form a circle of four to five students.
- 2. The student whose birthday is closest to today's date becomes the first actor. He or she should hold up an imaginary box and pull out an imaginary object.
- 3. After setting the box down, the actor should pretend to use the object without speaking or making a sound. Each person in the group should have a chance to try to identify the object.
- 4. Once someone correctly identifies the object, the actor should place the object back in the box, pick the box up, and pass it to his or her left.
- 5. Repeat the process until all group members have had a chance to play the actor's role.

Game 2: Shadowing

- 1. Stand up, form pairs, and label yourselves Y and Z.
- 2. After your teacher calls out an action, the Y students should begin to silently pantomime the action while the Z students copy them. Students Y and Z should look like reflections in a mirror.
- 3. At the signal, switch roles. This time the *Z* students should choose their own actions to pantomime as the *Y* students copy their actions.

Game 3: The Cycle of Life

- 1. Stand up and form a circle of four to five students.
- 2. Plan a **tableau** and then brainstorm ways to role-play the five stages of humans: infancy, childhood, adolescence, adulthood, and old age. Use sounds—but no words—and imaginative props to enhance your performance.
- 3. After planning and rehearsing, return to your seat.
- 4. When it is your group's turn, form a tableau of ages, mixing up the order. Freeze for a count of ten and then come to life, one by one, with sounds and props.

 After you perform your role, the class will guess which age you represent.

My Notes

Game 4: The Tone Game

In order to effectively deliver lines in a drama, you must accurately express your character's tone of voice. As you know, delivery rate, inflection, and facial expressions help to communicate tone. Because this is such a key part of a performance, it is important to practice speaking with different tones to get feedback from an audience.

- 1. When it is your turn, select a line and one of the tones below. Do your best to deliver the line effectively to others in your group. They should be able to identify the tone right away. Remember that facial expressions and eye contact help to communicate tone.
- 2. If your audience cannot guess your intended tone, revise your approach and try again.

I am going home now!	I need to eat something!	I need a break.
Tone: angry	Tone: urgent	Tone: playful
I am going home now.	I need to eat something!	I need a break!
Tone: sad	Tone: joyful	Tone: angry
I am going home now!	I need to eat something.	I need a break.
Tone: excited	Tone: depressed	Tone: sarcastic
I am going home now.	I need to eat something.	I need a break.
Tone: indifferent	Tone: nervous	Tone: indifferent
I am going home now.	I need to eat something.	I need a break.
Tone: bored	Tone: indifferent	Tone: bored

Check Your Understanding

Quickwrite: Why is teamwork a necessary part of any dramatic performance? Why is it important to plan and rehearse facial expressions and movement prior to a performance?

-	

ACTIVITY 4.9 continued

Drama Games: Connecting the Mind and Body

My Notes

INDEPENDENT **READING LINK**

Read and Respond

Select, rehearse, and roleplay a character's lines from the play you are reading independently. Then tell the class how performing lines from the play helped your understanding of the plot, theme, and characters.

Language and Writer's Craft: Pronoun Usage

Correct language use is just as important in speaking as in writing. As you complete writing and speaking assignments in this unit, be aware of how you are using pronouns and follow these rules:

• Recognize and correct inappropriate shifts in noun/pronoun agreement in number and person.

Correct: Alfie is having his tonsils out tomorrow. They have been bothering him.

Incorrect: Alfie is having his tonsils out tomorrow. It has been bothering him.

• Avoid vague pronouns when referring to characters or to actions. Make sure the antecedent is clear and easy to recognize.

Correct: Remember when I took the laces out of my blue-and-white sneakers and gave the laces to you? I want the laces back.

Incorrect: Remember when I took the laces out of my blue-and-white sneakers and gave them to you? I want them back.

Correct: Joel is moving to Kansas and Danny sprained his wrist. We don't know when Danny will be back.

Incorrect: Joel is moving to Kansas and Danny sprained his wrist. We don't know when he will be back.

PRACTICE Revise the following sentences to show correct pronoun usage.

The teacher moved their desk to the back of the room.

Tiffany and Nicole usually play basketball after school, but she had to go home early.

The coaches wanted the players to study. They wanted them all to pass the exam.

© 2018 College Board. All rights reserved.

Lear's Limericks: Playing with Rhythm and Rhyme

Learning Target

- Analyze how parts of a limerick fit into the overall structure and develop theme.
- Rehearse a limerick and present a practiced oral interpretation of the poem, demonstrating command of rhyme, rhythm, inflection, and rate.

Introducing the Strategy: Oral Interpretation

An **oral interpretation** is reading aloud a literary text with expression. The purpose is to share with an audience the reader's personal insight into a text through voice, fluency, tone, and purpose. The oral interpretation requires careful analysis of a text to determine appropriate rate (speed), inflection (emphasis on specific words for effect), and tone (speaker's attitude toward the subject). It also requires appropriate eye contact and facial expressions to show an understanding of the meaning of the text.

Preview

In this activity, you will read a selection of limericks and present an interpretation of one of them to the class.

Setting a Purpose for Reading

- Limericks are a form of poetry with a specific rhyme scheme. Limericks usually have three long lines that end in words that rhyme and two shorter lines that rhyme. A rhythm is created when reading limericks by stressing the rhyming words. As you read the limericks, underline words and phrases that show rhyme and rhythm.
- Circle unknown words and phrases. Try to determine the meaning of the words by using context clues, word parts, or a dictionary.

ABOUT THE AUTHOR

Although Edward Lear (1812–1888) was an artist and illustrator, he is remembered mainly for his limericks and nonsense poetry. He began writing his nonsense verses as he was trying to become established as an artist. Eventually he used his artistic skills to illustrate his own humorous works.

LEARNING STRATEGIES:

Diffusing, Summarizing, Marking the Text, Rereading, Rehearsal, Oral Reading

Literary Terms

An **oral interpretation** is a way of expressing the meaning of a written text to others. The reader uses fluency, tone of voice, speed, and inflection to convey meaning or interpret the text.

Literary Terms

A limerick is a light, humorous, nonsensical verse of five lines, usually with a **rhyme scheme**, or rhyming pattern, of a-a-b-b-a. In poetry, rhythm refers to the pattern or flow of sound created by the arrangement of stressed and unstressed syllables. Many types of poems, such as limericks, have a specific rhythm.

	My N	otes		
_				
_				
_				
_				
_				
-				

Lear's Limericks: Playing with Rhythm and Rhyme

GRAMMAR & USAGE Punctuation Conventions

Writers use punctuation to help readers read with the appropriate inflection and pauses.

Commas (,) and **semicolons** (;) signal a brief pause, so slow down the rate of speaking.

The **dash** (—) is used to emphasize the content that follows, so read the content with inflection.

Exclamation points (!) indicate that the speaker feels strong emotion (e.g., excitement, concern, or surprise), so read the content with louder volume, a faster rate, and a higher inflection.

Here are some examples from the poem: Line 1, beard, (comma); Line 2, feared!— (exclamation point, dash); Line 12, still; (semicolon). As you read the poem, look for additional examples of these kinds of punctuation. Use the punctuation to read the poem with the appropriate inflection and with the appropriate pauses.

My Notes

Literary Terms

Inflection is the emphasis a speaker places on words through changes in pitch or volume. The rate is the speed at which a speaker delivers words.

Limericks



by Edward Lear

- 1 There was an Old Man with a beard, Who said, "It is just as I feared! — Two Owls and a Hen, Four Larks and a Wren, Have all built their nests in my beard!"
- 2 There was an Old Man with a nose, Who said, "If you choose to suppose That my nose is too long, You are certainly wrong!" That remarkable Man with a nose.
- 3 There was an Old Man on a hill, Who seldom, if ever, stood still; He ran up and down, In his Grandmother's gown, Which adorned that Old Man on a hill.
- 4 There was a Young Lady whose chin
 Resembled the point of a pin;
 So she had it made sharp,
 And purchased a harp,
 And played several tunes with her chin.
- 5 There was an Old Man of Kilkenny, Who never had more than a penny; He spent all that money In onions and honey, That wayward Old Man of Kilkenny.
- **6** There was an Old Man in a boat, Who said, "I'm afloat! I'm afloat!" When they said, "No! you ain't!"

He was ready to faint,

That unhappy Old Man in a boat.

7 There was an old man from Nantucket, Who kept all his cash in a bucket.

His daughter named Nan

Ran away with a man.

And as for the bucket, Nantucket.

Second Read

- Reread the limericks to answer these text-dependent questions.
- Write any questions you have about the text in your Reader/Writer Notebook.
- 1. Craft and Structure: Choose two limericks to compare with one another. How are the rhyme and rhythm similar or different in each? How do the two limericks relate to each other, and the collection in general?
- 2. Key Ideas and Details: What does the title of the collection tell you about the theme of the limericks? Which details in the limericks relate to the title?

Working from the Text

- 1. You will perform an assigned limerick for your group or class. Copy your poem onto a separate piece of paper or large index card. This will become your cue card during your performance. Mark the text to help you perform it by doing the following:
 - Use one color to highlight the three end words that rhyme with each other. Use a second color for the other two end words that rhyme.
 - Look at the punctuation to help guide your inflection and rate for your oral delivery. Highlight or note places where you should go slower or faster.
 - Count and record the number of syllables per line. Then, circle the stressed syllables or mark them with a third color.
- 2. Read your limerick aloud to yourself and follow your markings for rate, inflection, and tone. Make adjustments as needed.
- 3. Memorize your limerick and rehearse your oral interpretation. Practice delivering your poem. Be sure to use the following:
 - Effective rate, inflection, and tone.
 - Appropriate facial expressions and eye contact.
- 4. When it is your turn, perform your oral interpretation of a limerick.

Check Your Understanding

Listen to your classmates' performances. What do you notice about the rate, inflection, and tone of each performance? Decide which performances were best, and write an explanation for the elements of performance used and how they affected the oral interpretation.

My Notes		



INDEPENDENT **READING LINK**

Read and Recommend

Think about the play you are reading independently. Based on what you have read so far, would vou recommend the play to a classmate? Write a note to a classmate explaining why or why not.

LEARNING STRATEGIES:

Close Reading, Marking the Text, Summarizing, Rereading, Graphic Organizer, Rehearsal, Brainstorming, Role Playing

Literary Terms

A **drama** is also called a play. It is a genre of literature that is intended to be performed before an audience.

My Notes

Learning Targets

- Describe how a drama's plot unfolds in a series of episodes as well as how the characters respond or change as the plot moves toward a resolution.
- Determine the meaning and impact of specific words on a text.
- Analyze and rehearse a drama and present it as a Reader's Theater.

Preview

In this activity, you will read a **drama** and deliver a Reader's Theater performance.

Setting a Purpose for Reading

- As you read the drama, underline words and phrases that relate to the story's plot, conflict, and theme.
- Circle unknown words and phrases. Try to determine the meaning of the words by using context clues, word parts, or a dictionary.

ABOUT THE AUTHOR

Aaron Shepard has written numerous award-winning books and stories. He specializes in folk tales and other forms of traditional literature. Mr. Shepard wrote his first story in fourth grade. From there, he went on to write multiple poems, essays, and stories. He has performed professionally in Reader's Theater and currently is a full-time writer who expresses this thought about writing: "With researching, writing, and revising, a story can take me years to finish—or you might say that it's never finished at all."

Drama

The Millionaire Miser



by Aaron Shepard

Cast of Characters:

NARRATOR 1

NARRATOR 2

NARRATOR 3

NARRATOR 4

sushil—the miser

ВОУ

NIRMALA—the miser's wife

SAKKA—The King of Heaven

MAN

WOMAN

RAJAH—The Prince or Ruler

(SERVANT, OTHER TOWNSPEOPLE, CHILDREN)

How to Say the Names:

Sushil | SOO-shil

Nirmala | NEER-ma-la

Sakka | SOK-a

© 2018 College Board. All rights reserved

- **1 NARRATOR 1:** Sushil was a miser. Though his treasure house was full, he was too stingy to give away even the smallest coin.
- 2 NARRATOR 4: And since food cost money, he ate almost nothing, and starved his family and servants besides.
- **3** NARRATOR 2: One morning, as Sushil took his daily walk through town, he saw a boy eating a sweet rice dumpling.
 - **4 BOY:** (*makes loud sounds of enjoyment as he eats*)
- 5 NARRATOR 3: Sushil's mouth watered as he made his way home. He said to himself.
- **6 SUSHIL:** If only I could ask my wife to make me a sweet dumpling. But if *I* wanted one, so would my wife. And if my wife wanted one, so would the children. And if the children wanted one, so would the servants. So I had better just keep quiet.
- **7 NARRATOR 1:** When Sushil arrived home, he said nothing about a dumpling. But he wanted one so badly, he felt weak. His legs shook, and he had to go to bed.
 - 8 NARRATOR 4: His wife, Nirmala, came to him. She asked,
 - **9 NIRMALA:** What is wrong, my husband?
- **10 NARRATOR 2:** Sushil lay groaning and clenched his teeth.
- 11 NIRMALA: Is there something you want?
- **12 NARRATOR 3:** Sushil's face grew red, then purple. At last he squeaked,
- **13 SUSHIL:** I would like a sweet rice dumpling.
- **14 NIRMALA:** *That* is no problem. We are wealthy enough. Why, I will make sweet dumplings for the whole town!
- **15 SUSHIL:** (gasps)
- **16** NARRATOR 1: Sushil gasped in horror.
- 17 **SUSHIL:** You will make a **pauper** of me!
- **18 NIRMALA:** Well then, I will make dumplings for our family and servants.
- **19 SUSHIL:** Why would the servants need any?
- **20 NIRMALA:** Then I will make them for us and the children.
- **21 SUSHIL:** I am sure the children can do without.
- 22 NIRMALA: Then I will make one for you and one for me.
- 23 **SUSHIL:** Why would *you* want one?
- **24 NARRATOR 4:** Nirmala sighed and went out.
- **25 NARRATOR 2:** After a while, she returned with a single sweet dumpling.
- 26 NARRATOR 3: Then she looked on as Sushil, moaning with delight, devoured every crumb.



Roots and Affixes

The word script comes from the Latin word scribere, meaning "to write." The roots script and scrib both mean "write" and appear in many English words. Knowing these Latin roots can also help you understand the meaning of the words scribble (to write quickly or carelessly), scripture (sacred writings), describe (to give an account using written or spoken words), and manuscript (an original text of an author's work).

My Notes
pauper: a very poor person

ACTIVITY 4.11 continued

millennia: a thousand years

My Notes

Planning and Presenting a Reader's Theater

27 SUSHIL: (*makes loud sounds of enjoyment as he eats*)

- **28 NARRATOR 1:** Now, it happened that all this was seen by Sakka, the King of Heaven, who was sitting on his marble throne in his thousand-mile-high palace.
- **29 SAKKA:** (appalled, looking down to earth) Not in seventy-seven **millennia** have I ever seen such a miser! I will teach this fellow not to be so stingy.
- **30 NARRATOR 4:** So the god waited till the next day, when Sushil left on his morning walk. Then he made himself look just like Sushil and came down to earth.
- 31 NARRATOR 2: Sakka walked into Sushil's house as if he were Sushil himself.
- **32 NARRATOR 3:** In Sushil's own voice he told a servant,
- **33 SAKKA:** (*imitating Sushil*) Run through the town and invite everyone you see. Today Sushil will share his wealth!
- **34 SERVANT:** (excitedly bows and runs off)
- **35 NARRATOR 1:** When Nirmala heard these words, she cried,
- **36** NIRMALA: Husband, can this be true? Heaven be praised for your change of heart!
- **37 NARRATOR 4:** Then she helped him open the treasure house.
- **38 TOWNSPEOPLE** (including **WOMAN**, **MAN**, **BOY**): (*enter*)
- **39 NARRATOR 2:** Soon the people of the town arrived. The pretend Sushil told them,
- **40 SAKKA:** Take what you will! And if anyone who looks like me tries to stop you, drive away the scoundrel!
- **41** MAN: Thanks to Lord Sushil!
- **42 WOMAN:** The most generous man alive!
- **43** NARRATOR 3: They rushed into the treasure house and loaded themselves with gold, silver, diamonds, and pearls.
- **44 NARRATOR 1:** Just then, the real Sushil came home.
- **45 NARRATOR 4:** When he saw his treasure being carried out the gate, he screamed,
- **46 SUSHIL:** Robbers! Thieves! Put that back! How dare you!
- **47 NARRATOR 2:** But the townspeople said,
- **48 BOY:** This must be the one that Lord Sushil warned us about!
- **49 NARRATOR 3:** And they chased Sushil halfway across town.
- **50 woman:** (*chasing Sushil*) Be off with you!
- 51 MAN: (chasing Sushil) And don't show your face again!

WORD CONNECTIONS Cognates

- **52 NARRATOR 1:** The crowd turned back. Sushil rushed on to the court of the Rajah.
- **53 SUSHIL:** (*arriving out of breath, speaking frantically*) Your Majesty, the people of the town are taking all I own!
- **54 RAJAH:** But your own servant invited them!
- **55 NARRATOR 4:** ... said the Rajah.
- **56 RAJAH:** I heard him myself. Did you not give the order?
- 57 SUSHIL: Never! If the order was given, I beg you to bring the one who gave it!
- **58 NARRATOR 2:** So the Rajah sent a messenger.
- **59 NARRATOR 3:** Soon came Sakka, still pretending to be Sushil, along with Nirmala and the children. The children stared wide-eyed at the two Sushils, and Nirmala nearly fainted.
- 60 **SUSHIL:** Impostor!
- 61 SAKKA: Deceiver!
- **62 RAJAH:** (*bewildered*, *looking from one to the other*) I cannot tell the difference between you!
- **63 NARRATOR 1:** ... said the Rajah. He turned to Nirmala.
- **64 RAJAH:** Can *you* say which is the true Sushil?
- **65 NARRATOR 4:** Nirmala looked at both men.
- **66 NIRMALA:** Your Majesty, may I ask them a question?
- **67 RAJAH:** Certainly.
- **68** NARRATOR 2: Nirmala turned to Sakka.
- **69 NIRMALA:** Is it better to be generous to yourself, to your family, to your servants, or to your neighbors?
- **70 SAKKA:** It is best to be generous to all! When you are generous, others also grow generous, and everyone is wealthier.
- **71 NARRATOR 3:** Then Nirmala turned to Sushil.
- **72 NIRMALA:** Is it better to be generous to yourself, to your family, to your servants, or to your neighbors?
- **73 SUSHIL:** To none! It is a waste of wealth that can never be regained!
- **74 NARRATOR 1:** Nirmala took a deep breath. She gathered the children, then drew close to Sakka.
- **75 NIRMALA:** This is the true Sushil, Your Majesty.
- **76 SUSHIL:** But, Nirmala! My wife! My children!
- **77 NARRATOR 4:** At that, the god stepped forward. With a blinding flash of light, he changed back to his own shape.

My Notes		

ACTIVITY 4.11 continued

Planning and Presenting a Reader's Theater

My Notes	te
	7
	8
	8
	8
	8
	8
	8
	8
	8
	8
	8
	9
	9
	9
	9
	9
	9
	id
	9
	9
	9
	9
	10
	10
	10

- **78 SAKKA:** Your Majesty, I am not Sushil but Sakka. I came down from Heaven to teach this man a lesson!
- **79 NARRATOR 2:** He turned to the trembling and downcast Sushil.
- **80 SAKKA:** Do you see? You are so stingy, even your wife and children deny you!
- 81 SUSHIL: (moans)
- 82 SAKKA: There is but one hope for you. Will you stop being such a miser?
- **83 SUSHIL:** (*hesitantly*) Well ... maybe I could be a *little* more generous.
- **84 SAKKA:** (*sternly*) A *little* more?
- **85 SUSHIL:** Well ... maybe a little *more* than a little more.
- **86 SAKKA:** You had better be a *lot* more generous. Or I'll be back!
- **87 NARRATOR 3:** And with another flash of light, he vanished.
- **88 RAJAH:** (to Sushil) Well!
- 89 NARRATOR 1: ... said the Rajah to Sushil.
- **90 RAJAH:** It seems you indeed have been taught a good lesson!
- 91 sushiL: I suppose so, Your Majesty.
- **92 NARRATOR 4:** He turned shyly to Nirmala and held out his hand.
- **93 SUSHIL:** (questioningly) Wife?
- 94 NARRATOR 2: Nirmala took it.
- **95 NIRMALA:** (*smiling at him*) Husband! Oh, Sushil, let us celebrate! I have an dea. Let us make sweet rice dumplings for the entire town!
- **96 SUSHIL:** (gasps)
- **97 NARRATOR 3:** Sushil gasped in horror.
- **98 NARRATOR 1:** His legs shook.
- **99 NARRATOR 4:** He groaned and clenched his teeth.
- **100 NARRATOR 2:** His face grew red, then purple.
- **101 NARRATOR 3:** Then he squeaked,
- 102 sushil: All right!

My Notes

© 2018 College Board. All rights reserved.

Second Read

- Reread the drama to answer these text-dependent questions.
- Write any additional questions you have about the text in your Reader/Writer Notebook.
- 1. Craft and Structure: What are some examples of text features in "The Millionaire Miser?" How do they fit into the overall structure of the text?

2. Key Ideas and Details: What do details from Nirmala's conversation with Sushil beginning at paragraph 9 reveal about her character? How does this exchange advance the plot of the drama?

3. Craft and Structure: What instruction does Sakka give to Sushil's servant in paragraph 33? How does this instruction advance the plot of the drama?

- 4. **Craft and Structure:** What does the word *impostor* mean in paragraph 60? Which words from the text help you understand the meaning of the word?
- 5. Key Ideas and Details: What does the text say about how Nirmala made her choice between the two men? How does this choice advance the plot of the drama?

ACTIVITY 4.11 continued

Planning and Presenting a Reader's Theater

My Notes	6. Craft and Structure: How do the words <i>trembling</i> and <i>downcast</i> in paragraph 79 impact the meaning and tone of the story? Which details from the story support your interpretation of these words?
	7. Key Ideas and Details: At the end of the story, how does Sushil feel about Nirmala making dumplings for the entire town? Which details in the drama show the reader how Sushil feels?
	Working from the Text 8. What is the meaning of the word "miser?" What other words mean the same thing?
	9. In your groups, summarize the plot in two or three sentences, being sure to mention the main characters, the conflict, and the resolution to the conflict.
	10. What is the story's theme? Choose details from the text (e.g., events) and explain how they contribute to the development of the theme.

My Notes

11.	Compare and contrast poems and stories. How would this fable change
	if it were written as a poem? Consider ideas, organization, language, and
	conventions.

Reader's Theater Performance

With your group, you will next prepare to perform this drama for your classmates. **Reader's Theater** is different from ordinary drama because instead of moving around on a stage, each group begins by standing together with backs facing the audience. When it is time to deliver lines, each character, in turn, will face the audience to deliver his or her lines. Each group must figure out a way to indicate the end of the performance.

- 12. You will be responsible for preparing to read a role in the play. Complete a close reading of the drama. Mark the text by highlighting punctuation, italicized words, and strong connotative diction (word choices) spoken by your character, and decide how these determine the tone of voice you will use. Write a precise word next to each of your character's lines to describe the tone. Also, note how you can use rate, inflection, and facial expressions to support the tone.
- 13. As you reread the play, use the graphic organizer on the next page to record your character analysis. Some categories may not apply, depending on your character.

_
 _
 _
 _
 _
 _
 _
 _
_
 _

ACTIVITY 4.11 continued

Planning and Presenting a Reader's Theater

Character Name	Analysis	Textual Evidence
Appearance		
Actions		
Words / Tone		
Thoughts and Feelings		
Thoughts and reetings		
Others' Reactions		

\overline{a}	
~	
9	
~	
-	
Ψ	
(1)	
9	
_	
10	
ĭ	
ᇹ	١
.≃	1
~	
_	
_	
₹	
- 1	
\overline{a}	
\sim	
=	
\simeq	
0	
ă	
ge B	
lege B	
ge B	
lege B	
lege B	
College B	
ollege B	
18 College B	
8 College B	
018 College B	
18 College B	
2018 College B	
018 College B	
2018 College B	
2018 College B	

14. Write a statement of interpretation about your character, based on the information in the graphic organizer.	My Notes
15. Remember that props are used to clarify or add interest to a performance.	
Brainstorm and record creative yet simple prop ideas next to your character's lines.	
16. Work collaboratively to rehearse role playing in a Reader's Theater. You do not need to memorize your lines, but you should know your part well.	
 Brainstorm ideas for placement of characters in the line. Place people purposefully for effect. 	
• Practice delivering your lines fluently, with effective rate, inflection, and tone.	
 Practice using facial expressions and eye contact appropriate for your lines. 	
 Practice using a prop to clarify or add interest. 	
 Decide how to signal the conclusion of the performance. 	
17. Rehearse until you feel confident that your presentation has a strong beginning, middle, and end.	
18. After your performance, reflect on the following questions:	
 Are you satisfied with your performance? Explain. 	
 You saw how other students performed your character. If you were to perform this character again, what would you do differently? 	
 What helped you plan and prepare your performance? Explain. 	
 How did your reading and performance skills improve? What do you still need to work on? 	
Check Your Understanding	
As a member of the audience, listen to other students and evaluate their	
performances. Who was most successful at conveying an appropriate tone? Why? Who was the most believable character? What did this student do well?	
Writing to Sources: Explanatory Text	-
Writing to Sources. Explanatory Text	

Write a paragraph comparing and contrasting the experience of reading the drama and viewing the live version of the text. Be sure to:

- Compare and contrast what you saw and heard in your mind when reading the text to what you observed when you watched the groups perform the same text.
- Give specific examples of what was the same and different from each source.
- Use a formal tone that is appropriate for explanatory text writing.

A Poetic Performance

LEARNING STRATEGIES:

Diffusing, Summarizing, Choral Reading, Marking the Text, Rereading, Brainstorming, Rehearsal

Literary Terms

Free verse is poetry that does not follow any regular pattern, rhythm, or rhyme.

My Notes

Learning Target

• Analyze a poem for details, theme, and meaning. Then use the analysis to creatively present the poem to the class, using the appropriate rate, inflection, and tone.

Preview

In this activity, you will read a poem and prepare for a choral reading.

Setting a Purpose for Reading

- As you read the **free verse** poem, underline punctuation to show when to slow down or pause during your oral delivery.
- Circle unknown words and phrases. Try to determine the meaning of the words by using context clues, word parts, or a dictionary.

ABOUT THE AUTHOR

Of Mexican American heritage, Gary Soto grew up in Fresno, California. In high school, he discovered a love of reading and knew he wanted to be a writer. He started writing while in college. His poems, short stories, and novels capture the vivid details of everyday life and have won numerous awards and prizes.

Poetry



by Gary Soto

The first time I walked
With a girl, I was twelve,
Cold, and weighted down
With two oranges in my jacket.

- 5 December. Frost cracking
 Beneath my steps, my breath
 Before me, then gone,
 As I walked toward
 Her house, the one whose
- 10 Porch light burned yellow Night and day, in any weather. A dog barked at me, until She came out pulling At her gloves, face bright
- 15 With rouge. I smiled, Touched her shoulder, and led

- Her down the street, across A used car lot and a line Of newly planted trees,
- 20 Until we were breathing
 Before a drugstore. We
 Entered, the tiny bell
 Bringing a saleslady
 Down a narrow aisle of goods.
- 25 I turned to the candiesTiered like bleachers,And asked what she wanted—Light in her eyes, a smileStarting at the corners
- 30 Of her mouth. I fingeredA nickel in my pocket,And when she lifted a chocolateThat cost a dime,I didn't say anything.
- 35 I took the nickel from

 My pocket, then an orange,

 And set them quietly on

 The counter. When I looked up,

 The lady's eyes met mine,
- 40 And held them, knowing Very well what it was all About.

Outside,

A few cars hissing past, Fog hanging like old

- 45 Coats between the trees.I took my girl's handIn mine for two blocks,Then released it to letHer unwrap the chocolate.
- I peeled my orangeThat was so bright againstThe gray of DecemberThat, from some distance,Someone might have thought
- 55 I was making a fire in my hands.

My Note	S	

ACTIVITY 4.12 continued

A Poetic Performance

Second Read My Notes • Reread the poem to answer these text-dependent questions. • Write any additional questions you have about the text in your Reader/Writer Notebook. 1. **Key Ideas and Details:** What is the theme of the poem? Support your answer with details from the poem. 2. Craft and Structure: Which words in the first stanza of the poem contribute to the theme? 3. Key Ideas and Details: Which words in the poem show that the author likes the girl? 4. Key Ideas and Details: Which details in lines 30-42 help to convey the theme of the poem? **Check Your Understanding** Explain what guided your reading pace and inflection when you read this free verse poem. How did you know where to insert pauses?

© 2018 College Board. All rights reserved.

Setting a Purpose for Reading

- As you read the poem, underline words and phrases that describe the Jabberwocky.
- Circle unknown words and phrases. Try to determine the meaning of the words by using context clues, word parts, or a dictionary.

ABOUT THE AUTHOR

As one of eleven children, Lewis Carroll (1832–1898) became adept at entertaining himself and his siblings with fantastic stories. Born as Charles Dodgson, Carroll published his stories under a pen name. Carroll is best known for Alice's Adventures in Wonderland and Through the Looking-Glass and What Alice Found There. His books have become classics that children throughout the world enjoy.

Poetry	

Jabberwocky

by Lewis Carroll

'Twas brillig, and the slithy toves Did gyre and gimble in the wabe: All mimsy were the borogoves, And the mome raths outgrabe.

- 5 'Beware the Jabberwock, my son! The jaws that bite, the claws that catch! Beware the Jubjub bird, and shun The frumious Bandersnatch!' He took his vorpal sword in hand:
- 10 Long time the manxome foe he sought So rested he by the Tumtum tree, And stood a while in thought. And, as in uffish thought he stood, The Jabberwock, with eyes of flame,
- 15 Came whiffling through the tulgey wood, And burbled as it came! One two! One two! And through and through The vorpal blade went snicker-snack! He left it dead, and with its head
- **20** He went galumphing back. 'And hast thou slain the Jabberwock? Come to my arms, my beamish boy! Oh frabjous day! Callooh! Callay!' He chortled in his joy.



ACTIVITY 4.12 continued

A Poetic Performance

My Notes	

25 'Twas brillig, and the slithy toves
Did gyre and gimble in the wabe:
All mimsy were the borogoves,
And the mome raths outgrabe.

Second Read

- Reread the poem to answer these text-dependent questions.
- Write any additional questions you have about the text in your Reader/Writer Notebook.
- 5. **Craft and Structure:** Which nonsense words from lines 20–24 remind you of other words that you know? How do these words impact the meaning of the poem?

Check Your Understanding

Explain how the rhyming at the ends of the lines affected your reading pace and
inflection. How was this reading pace different from reading a free verse poem?

Setting a Purpose for Reading • As you read the poem, underline wor

- As you read the poem, underline words and phrases that show alliteration.
- Circle unknown words and phrases. Try to determine the meaning of the words by using context clues, word parts, or a dictionary.

ABOUT THE AUTHOR

Paul Fleischman, who writes historical fiction and drama as well as poetry, loves to make a connection between writing and music, as he does in "Fireflies." He won the Newbery Medal in 1989 for *Joyful Noise: Poems for Two Voices*.

© 2018 College Board. All rights reserved.

Literary Terms

with his homework.

Alliteration is the repetition of consonant sounds at the beginnings of words that are

close together. For example:

Lucie loves lions and lollipops.

Kind-hearted Kate helped Henry

Poetry

Fireflies

A Poem for Two Voices

by Paul Fleischman

Light

Night

is our parchment

fireflies

flitting

fireflies

glimmering

glowing

Insect calligraphers

practicing penmanship

Six-legged scribblers of vanishing messages,

Fine artists in flight adding dabs of light

Signing the June nights as if they were paintings

flickering fireflies fireflies.

Light

is the ink we use

Night

We're fireflies

flickering

flashing

fireflies

gleaming

Insect calligraphers

copying sentences Six-legged scribblers

fleeting graffiti

Fine artists in flight

bright brush strokes

Signing the June nights as if they were paintings

We're

fireflies

flickering

fireflies.



Looking for the relationships among words can help you make meaning. For example, fly, flying, and flight have similar meanings. Other relationships may be shown with different words that have similar meanings. What do copying, scribblers, and signing have in common?

My Notes

© 2018 College Board. All rights reserved

My Notes

Second Read

- Reread the poem to answer these text-dependent questions.
- Write any additional questions you have about the text in your Reader/Writer Notebook.
- 6. Craft and Structure: What are some examples of figurative language in the poem? What types of figurative language are used?

Working from the Text

- 7. What are the differences between fixed form poetry (like limericks) and free verse poetry? How does each type of poetry affect how the author expresses ideas? What are the benefits of each type of poetry?
- 8. How might alliteration strengthen a poem or performance?

Introducing the Strategy: Choral Reading

Choral reading is reading text aloud in groups to present an interpretation of a text. This strategy can be used to develop reading fluency; to practice phrasing, pacing, and reading dialogue; and to show how a character's emotions are captured through vocal emphasis and tone.

- 9. Your teacher will assign one of the three poems to your group for choral reading. For your poem:
 - Copy the poem onto a separate piece of paper or large index cards. These will become your cue card(s) during your performance.
 - Work to make meaning of your poem by *diffusing* the text. Summarize the poem on the back of the card and state the main idea.
 - Analyze the structure of the poem and plan your choral reading. Mark the text, deciding how you could divide up the poem for two to three voices. You may also want some lines to be read by more than one speaker at the same time. Why should you emphasize these words in the poem?
 - Highlight the punctuation to show when to slow down or pause during your oral delivery.
 - Highlight alliteration in the poem. Decide how you will use this feature in your oral delivery.

© 2018 College Board. All rights reserved.

- Remember that a performance requires careful analysis to determine appropriate rate (speed), inflection (emphasis on specific words for effect), and tone (speaker's attitude toward the subject). It also requires appropriate eye contact and facial expressions, which should be consistent with the other elements. Reread the text and record your analysis of these five elements of performance next to your poem.
- Props can be used to clarify ideas and add interest. Brainstorm creative yet simple ideas for props. Record your ideas for props next to appropriate lines in the poem.
- 10. Parts of this poem can be read by two voices at the same time. Words in blue that can be spoken by the two speakers together. Mark the rest of the poem to decide how you would have two people read lines at the same time.
- 11. Prepare to deliver your choral reading. Reread your lines aloud multiple times to improve your fluency.
- 12. Rehearse your performance with your partner or group. As you rehearse:
 - Deliver a choral reading of your poem until it is smooth and effective.
 - Practice your lines with an effective rate, inflection, and tone.
 - Use facial expressions and eye contact appropriate for your lines.
 - Practice delivering your poem with props.

When it is your turn, perform your poem.

Reflections

As your classmates deliver their choral readings, listen closely to comprehend the tone and meaning of each poem. Also evaluate each speaker's rate and inflection for how they added to your understanding. Use the graphic organizer below to compare and contrast the experience of reading the poems to hearing and seeing them performed. Be sure to include responses to these questions in your comparison:

- What was your understanding of the poem from reading it alone?
- How did your understanding change during group discussions and preparing for a choral reading?
- How did listening to a live performance change how you visualized the scene from the poem?

Reading Poem	Listening to Pe	Listening to Performance	





Read and Discuss

Choose lines from the play you are reading independently to rehearse and deliver to a partner. Focus on communicating meaning through your delivery rate, inflection, tone, facial expressions, and eye contact. Then discuss with your partner how reading lines aloud changed your understanding of the play.

Previewing the Play

LEARNING STRATEGIES:

Diffusing, Marking the Text, Paraphrasing, Summarizing, Role Playing

My Notes

Learning Targets

- Analyze visual and informational texts and make predictions about the characters, plot, and conflict of a drama.
- Analyze dialogue and cite textual evidence to understand and explain character and plot.

The Taming of the Shrew

1. Look closely at this illustration of a scene from *The Taming of the Shrew*. What does this picture communicate about the play's setting, characters, conflict, and plot?



2. As you read the text that follows, highlight and underline important information that tells you about the plot, characters, action, and conflict of the play you are to read.

© 2018 College Board. All rights reserved.

Plot Summary: The Taming of the Shrew

Shakespeare wrote the comedy *The Taming of the Shrew* toward the beginning of his career (1590). The play is set in Padua, Italy, where a wealthy old man, Baptista, has two daughters of marriageable age. His younger daughter, Bianca, is beautiful and well-mannered, so men such as Gremio and Hortensio, suitors for her hand in marriage, are attracted to her. His older daughter, Katherine, is also beautiful, but she is ill-tempered and a shrew (a woman of violent temper), so men are not as attracted to her. Baptista will not allow Bianca to get married until someone marries Katherine. Petruchio, an arrogant young man from Verona, decides he will marry Katherine for her money—whether she likes it or not—and her father agrees to the match. Petruchio then manages to woo and win Kate's heart and obedience so that they live happily ever after.

My Notes		

Cast of Characters

Character	Pronunciation	Description
Baptista Minola	[bap-TEES-tuh]	Katherine and Bianca's father, a wealthy old man
Katherine	[kat-ah-REE-nuh]	Baptista's older daughter; the shrew
Bianca	[bee-AN-kuh]	Baptista's younger daughter
Petruchio	[peh-TROOK-ee-oh]	A young man from Verona who wants to marry Katherine
Grumio	[GROOM-ee-oh]	Petruchio's servant
Lucentio	[loo-CHEN-see-oh]	A rich young man from Pisa who wants to marry Bianca (later disguised as the teacher Cambio)
Tranio	[TRAH-neeoh]	Lucentio's servant (later disguised as Lucentio)
Biondello	[bee-yawn-DELL-oh]	Lucentio's servant
Hortensio	[hor-TEN-see-oh]	A young man who wants to marry Bianca (later disguised as the teacher Litio); friend of Petruchio
Gremio	[GREEM-ee-oh]	A rich and ridiculous old man who wants to marry Bianca

- 3. Define comedy as the opposite of tragedy.
- 4. Why do you think "taming" a shrew would be a comedy?

Previewing the Play

Introducing the Conflict

5. Read the following scene from Act I of $\it The\ Taming\ of\ the\ Shrew.$ As you read, look at the underlined words and their meaning in modern English.

Hortensio: (a young man who wants to marry Bianca) Signior Gremio; but a word, <u>I pray</u> . Though the nature of our <u>quarrel</u> yet never <u>brooked parle</u> , know now, upon <u>advice</u> , it toucheth us both (that we may yet again have access to our fair mistress and be happy rivals in Bianca's love) to <u>labor and effect</u> one thing specially.	I pray = please; may I ask quarrel = reason for hostility brooked parle = allowed for discussion advice = careful consideration toucheth = concerns labor and effect = strive for and achieve
Gremio: (a rich old man who wants to marry Bianca) What's that, I pray?	
Hortensio: Marry, sir, to get a husband for her sister.	Marry = listen, I agree, well, indeed
Gremio: A husband? a devil!	
Hortensio: I say "a husband."	
Gremio: I say "a devil." <u>Think'st thou</u> , Hortensio, though her father be very rich, any man is so very a fool to be married to hell?	Think'st thou = do you imagine
Hortensio: <u>Tush</u> , Gremio. Though it pass your patience and mine to endure her loud <u>alarums</u> , why, man, there be good fellows in the world, an a man could <u>light on</u> them, would take her with all faults, <u>and</u> money enough.	Tush = an exclamation of disapproval alarums = noises; disturbances light on = find and = if (there were)
Gremio: I cannot tell; but I <u>had as lief</u> take her <u>dowry</u> with this condition: to be <u>whipped at the high cross</u> every morning.	had as lief = would just as soon dowry = the money, goods, or estate that a wife brings to her husband at marriage whipped at the high cross = an allusion (reference) to a cruel mode of punishment
Hortensio: Faith, as you say, there's small choice in rotten apples. But, come; since this bar in law makes us friends, it shall be so far forth friendly maintained till by helping Baptista's eldest daughter to a husband we set his youngest free for a husband, and then have to't afresh. Sweet Bianca! Happy man be his dole! He that runs fastest gets the ring. How say you, Signior Gremio?	Faith = an emphatic expression used to confirm an idea bar in law = legal barrier (Baptista's "law") have to't afresh = compete (become rivals) again Happy man be his dole! = may the man find happiness
Gremio: I am agreed; and would I had given him the best horse in Padua to begin his wooing that would thoroughly woo her, wed her, and rid the house of her! Come on. <i>Gremio and Hortensio exit</i>	would I had = I wish I had wooing = trying to win a woman to marriage

6. With a partner, reread the dialogue in the scene carefully. Paraphrase the text to show your understanding of this scene.	My Notes
7. Devend the lines of very assigned character mark the numetration and	
7. Reread the lines of your assigned character, mark the punctuation, and annotate the text to show how the punctuation affects an oral delivery (i.e.,	
rate, inflection, volume, tone). Role-play with a partner. Be sure to focus on all elements of your oral delivery.	
etements of your ordit delivery.	
Check Your Understanding	
Briefly summarize the excerpt on the preceding page. What does the dialogue reveal about Katherine? What does the dialogue reveal about Baptista? What	
conflict is being set up?	

LEARNING STRATEGIES:

Previewing, Sketching, Visualizing, Predicting, Rereading, Close Reading, Marking the Text, Rehearsal, Oral Interpretation

My Notes

Learning Target

- Analyze how the plot of *The Taming of the Shrew* unfolds and how the characters respond as the plot moves forward.
- Analyze and rehearse an excerpt from *The Taming of the Shrew* to present an oral interpretation of the scene with attention to rate, rhythm, inflection, and tone.

Preview

In this activity, you will read a drama and present an oral interpretation of a scene.

Setting a Purpose for Reading

- As you read the drama, underline words and phrases that show Shakespeare's use of diction, syntax, and rhetorical devices.
- Circle unknown words and phrases. Try to determine the meaning of the words by using context clues, word parts, a dictionary, or a Shakespearean dictionary.

ABOUT THE AUTHOR

William Shakespeare was an important English poet and dramatist. Although Shakespeare wrote in the late 1500s and early 1600s, his writings continue to be analyzed, performed, and enjoyed throughout the world.

Drama

THE TAMING OF THE TOTAL

by William Shakespeare

Chunk 1

Act I, Scene II

Padua. Before HORTENSIO'S house

Enter PETRUCHIO and his man GRUMIO, and HORTENSIO

Hortensio: Petruchio, shall I then come roundly to thee And wish thee to a shrewd ill-favour'd wife? Thou'dst thank me but a little for my counsel. And yet I'll promise thee she shall be rich, And very rich: but thou'rt too much my friend, And I'll not wish thee to her.

Petruchio: Signior Hortensio, 'twixt such friends as we Few words suffice; and therefore, if thou know One rich enough to be Petruchio's wife, As wealth is burden of my wooing dance, Be she as foul as was Florentius' love,

My Notes

As old as Sibyl, and as curst and shrewd As Socrates' Xanthippe or a worse, She moves me not, or not removes, at least Affection's edge in me, were she as rough As are the swelling Adriatic seas. I come to wive it wealthily in Padua; If wealthily, then happily in Padua.

Grumio: Nay, look you, sir, he tells you flatly what his mind is. Why, give him gold enough and marry him to a puppet or an aglet-baby, or an old trot with neer a tooth in her head, though she have as many diseases as two and fifty horses. Why, nothing comes amiss, so money comes withal.

Hortensio: Petruchio, since we are stepp'd thus far in, I will continue that I broach'd in jest. I can, Petruchio, help thee to a wife With wealth enough, and young and beauteous; Brought up as best becomes a gentlewoman; Her only fault, and that is faults enough, Is that she is intolerable curst, And shrewd and froward so beyond all measure That, were my state far worser than it is, I would not wed her for a mine of gold.

Chunk 2


Petruchio: Hortensio, peace. Thou know'st not gold's effect. Tell me her father's name, and 'tis enough; For I will board her though she chide as loud As thunder when the clouds in autumn crack.

Hortensio: Her father is Baptista Minola, An affable and courteous gentleman; Her name is Katherine Minola, Renown'd in Padua for her scolding tongue.

Petruchio: I know her father, though I know not her; And he knew my deceased father well. I will not sleep, Hortensio, till I see her; And therefore let me be thus bold with you To give you over at this first encounter— Unless you will accomp any me thither.

Grumio: [to Hortensio] I pray you, sir, let him go while the humour lasts. O' my word, and she knew him as well as I do, she would think scolding would do little good upon him. She may perhaps call him half a score knaves or so. Why, that's nothing; an he begin once, he'll rail in his rope-tricks. I'll tell you what, sir: an she stand him but a little, he will throw a figure in

© 2018 College Board. All rights reserved.



her face, and so disfigure her with it that she shall have no more eyes to see withal than a cat. You know him not, sir.

... Enter Gremio and Lucentio (disguised as Cambio)

Hortensio: Gremio, 'tis now no time to vent our love.

Listen to me, and if you speak me fair

I'll tell you news indifferent good for either.

[Presenting Petruchio.] Here is a gentleman whom by chance I met,

Upon agreement from us to his liking,

Will undertake to woo curst Katherine,

Yea, and to marry her, if her dowry please.

Gremio: So said, so done, is well.

Hortensio, have you told him all her faults?

Petruchio: I know she is an irksome brawling scold.

If that be all, masters, I hear no harm.

Chunk 3

Gremio: No, sayst me so, friend? What countryman?

Petruchio: Born in Verona, old Antonio's son.

My father dead, my fortune lives for me,

And I do hope good days and long to see.

Gremio: Oh, Sir, such a life with such a wife were strange.

But if you have a stomach, to't, i' a God's name!

You shall have me assisting you in all.

But will you woo this wild-cat?

Petruchio: Will I live?

Grumio: Will he woo her? Ay, or I'll hang her.

Petruchio: Why came I hither but to that intent?

Think you a little din can daunt mine ears?

Have I not in my time heard lions roar?

Have I not heard the sea, puffed up with winds,

Rage like an angry boar chafed with sweat?

Have I not heard great ordnance in the field,

And heaven's artillery thunder in the skies?

Have I not in a pitched battle heard

Loud 'larums, neighing steeds, and trumpets' clang?

And do you tell me of a woman's tongue,

That gives not half so great a blow to hear

As will a chestnut in a farmer's fire?

Tush! tush! fear boys with bugs.

Grumio: For he fears none.

Act II, Scene I

Padua. BAPTISTA'S house

Enter KATHERINE and BIANCA (with her hands tied)

My Notes

Bianca: Good sister, wrong me not, nor wrong yourself, To make a bondmaid and a slave of me. That I disdain; but for these other goods— Unbind my hands, I'll pull them off myself, Yea, all my raiment, to my petticoat, Or what you will command me will I do, So well I know my duty to my elders.

Chunk 4

Katherine: Of all thy suitors here I charge thee tell Whom thou lov'st best. See thou dissemble not.

Bianca: Believe me, sister, of all the men alive

I never yet beheld that special face

Which I could fancy more than any other.

Katherine: Minion, thou liest. Is't not Hortensio?

Bianca: If you affect him, sister, here I swear I'll plead for you myself but you shall have him.

Katherine: O then, belike, you fancy riches more: You will have Gremio to keep you fair.

Bianca: Is it for him you do envy me so? Nay, then you jest; and now I well perceive You have but jested with me all this while. I prithee, sister Kate, untie my hands.

Katherine: [Strikes her] If that be jest, then all the rest was so. Enter BAPTISTA

Baptista: Why, how now, dame! Whence grows this insolence? Bianca, stand aside—poor girl, she weeps! [He unties her hands.] [to Bianca] Go ply thy needle; meddle not with her. [to Katherine] For shame, thou hilding of a devilish spirit, Why dost thou wrong her that did neer wrong thee? When did she cross thee with a bitter word?

Chunk 5

Katherine: Her silence flouts me, and I'll be revenged! [She flies after BIANCA.]

Baptista: What, in my sight? Bianca, get thee in. Exit BIANCA

Katherine: What, will you not suffer me? Nay, now I see She is your treasure, she must have a husband; I must dance bare-foot on her wedding-day, And, for your love to her, lead apes in hell. Talk not to me; I will go sit and weep Till I can find occasion of revenge.

Exit KATHERINE

-	
-	
-	
-	
_	
_	

ACTIVITY 4.14 continued

Guided Reading of The Taming of the Shrew

My Notes	Baptista: Was ever gentleman thus grieved as I? But who comes here? Enter GREMIO, with LUCENTIO in the habit of a mean man; PETRUCHIO, with HORTENSIO as a musician; and TRANIO, as LUCENTIO, with his boy, BIONDELLO, bearing a lute and books
	Gremio: Good morrow, neighbor Baptista.
	Baptista: Good morrow, neighbor Gremio. God save you, gentlemen.
	Petruchio: And you, good sir. Pray, have you not a daughter Called Katherine, fair and virtuous?
	Baptista: I have a daughter, sir, called Katherine.
	Gremio: [to Petruchio] You are too blunt; go to it orderly.
	Petruchio: You wrong me, Signior Gremio; give me leave. I am a gentleman of Verona, sir, That, hearing of her beauty and her wit, Her affability and bashful modesty, Her wondrous qualities and mild behavior, Am bold to show myself a forward guest Within your house, to make mine eye the witness Of that report which I so oft have heard Check Your Understanding
	Quickwrite: What unknown words and phrases did you circle? How did you discover the meaning of those words to help you understand the characters and plot?
	_
	_
	Second Read
	Reread the drama to answer these text-dependent questions.
	Write any additional questions you have about the text in your Reader/Writer Notebook.
	1. Key Ideas and Details: What does Hortensio want in Chunk 1 of the text? What does he say to Petruchio to try to get what he wants?

2. Craft and Structure: How does Hortensio use figurative language to describe Katherine in Chunk 1 of the text? What effect does this language have?	My Notes
3. Key Ideas and Details: How does Petruchio react to Hortensio's warnings in Chunk 2 of the text? What does this show about Petruchio's personality?	
4. Key Ideas and Details: How does Bianca feel about all of her suitors in Chunk 4	
of the text? How is this conveyed in the text?	
5. Craft and Structure: How does Katherine use figurative language to describe Bianca when she is speaking to her father in Chunk 5 of the text? What effect does this language have?	
6. Key Ideas and Details: How does Baptista react in Chunk 5 of the text when Petruchio asks if he has a fair and virtuous daughter named Katherine? What	
does this show about Baptista?	
Working from the Text 7. What unique features of a drama did you note in <i>The Taming of the Shrew</i> ?	

Guided Reading of *The Taming of the Shrew*

8. Conduct a close reading to analyze your assigned character based on what the text says explicitly as well as what you infer from the text. Record your analysis and evidence in the graphic organizer.

Character Name	Analysis	Textual Evidence
Appearance		
Actions		
Words and Tone		
Thoughts and Feelings		
Others' Reactions		

My Notes

- 9. How does Shakespeare develop the point of view of each character in the scene?
- 10. What is the theme or central idea of the scene? How does Shakespeare convey this idea?

Plan a Performance

- 11. Now that you have a deeper understanding of your character and the scene, plan a performance.
 - Annotate the text to indicate how you would *orally* deliver each of your lines: Determine an accurate and effective rate, rhythm, inflection, and tone.
 - Annotate the text to indicate how you would physically deliver each of your lines: Determine accurate and effective eye contact, facial expressions, and movement.
 - Complete the graphic organizer below to indicate how you could enhance the delivery of your lines through the use of objects and background sound or images.

Element of Performance	Description	Explanation
Props		
Sound or Images		

- 12. Set goals for your oral interpretation and rehearse until your group feels confident that you have met your goals. Remember, Shakespeare's lines are often written in iambic pentameter (10 unstressed/stressed beats per line). As you discuss your scene and rehearse, keep the following in mind:
 - Understand ideas: Ask questions for clarification when necessary.
 - Explore ideas: Challenge your classmates to think in a different way or on a deeper level.
 - Reflect on the strength of ideas under discussion. Offer ideas to strengthen the presentation.
- 13. When it is your turn, deliver your presentation. After your presentation, reflect on your performance and what you may need to do to prepare for the performance for the Embedded Assessment.

Check Your Understanding

As each group performs, write a summary of your interpretation of the scene. Listen carefully to comprehend meaning, and use verbal and visual clues to help you

understand the performance.				

MY NOT	es		



INDEPENDENT **READING LINK**

Read and Respond

Complete the following for the play you have chosen.

- Sketch a tableau that shows the relationships among characters in the play.
- Analyze the diction, syntax, and rhetorical devices used by the writer for effect. Do you notice any patterns?
- · Analyze your favorite character.
- Determine the central idea or theme of the play.

One Text, Two Perspectives

LEARNING STRATEGIES:

Graphic Organizer, Rereading, Close Reading, Note-taking

Learning Target

- Analyze scenes from a film version of Shakespeare's *The Taming of the Shrew* and explain how the play and the film are similar and different.
- 1. As you view scenes from the play, compare and contrast Shakespeare's play with the 1967 film version. Take notes in the graphic organizer below.

	The Play	The Film
Setting		
Characters		
Conflict/Plot		
Theme		

	٠,	 -	
_			

My Notes

2. Compare and contrast the experience of reading a drama to viewing a film version of the text.

Writing to Sources: Explanatory Text

Explain how Shakespeare's and the director's approach to the same topic and theme are similar and different. Be sure to:

- Establish a controlling, or central, idea.
- Organize information using the compare/contrast strategy.
- Provide relevant information and examples.
- Use literary terms and/or academic vocabulary to inform or explain.



Independent Reading Checkpoint

Think about the play you have been reading independently and write a paragraph about how you would adapt the play to film.

Work collaboratively to prepare and present a Reader's Theater performance of a scene from Shakespeare's play The Taming of the Shrew. Your performance should have a clear beginning, middle, and end.

make a plan for your performance.

- Planning: Take time to Who will be the members of your group, and what will you name your acting company?
 - How will you choose a director and divide the lines fairly among the actors?

script carefully for understanding and character analysis.

- **Analyzing: Read your** How can you work collaboratively to make meaning of the text?
 - How will you (as an actor) work independently to further analyze your character?
 - How will you (as the director) support the actors in their character analysis?

Preparing and Rehearsing: Create and revise a performance plan.

- How will you (as an actor) learn your lines and create cue cards to aid memorization and performance?
- How will you (as the director) draft an introduction and conclusion and help the actors to prepare?
- How will you work collaboratively to revise and polish your performance plan?

Evaluating and **Performing: Create** opportunities to review and rehearse your presentations.

- How can the Scoring Guide help you evaluate how well you are prepared to meet the requirements of the assignment?
- How will you use oral, physical, and visual elements to engage your audience?
- How will you take notes during the other students' presentations to compare and contrast their interpretations with your own?

Reflection

After completing this Embedded Assessment, think about how you went about accomplishing this task, and respond to the following:

- How did students perform the same characters differently? Which choices did you think were most effective and engaging?
- If you were to perform a Shakespearean scene again, what would you do differently?



If possible, videotape one of your rehearsals in order to review and refine your performance.

My Notes

Group 1

Act II, Scene I: Padua. BAPTISTA'S house

Exit all but PETRUCHIO . . . [Enter KATHERINE]

Petruchio: Good morrow, Kate—for that's your name, I hear. **Katherine:** Well have you heard, but something hard of hearing:

They call me Katherine that do talk of me.

Petruchio: You lie, in faith, for you are call'd plain Kate,

And bonny Kate, and sometimes Kate the curst; But, Kate, the prettiest Kate in Christendom, Kate of Kate Hall, my super-dainty Kate, For dainties are all Kates, and therefore, Kate,

Take this of me, Kate of my consolation— Hearing thy mildness prais'd in every town, Thy virtues spoke of, and thy beauty sounded,

Yet not so deeply as to thee belongs, Myself am mov'd to woo thee for my wife.

Katherine: Mov'd! in good time! Let him that mov'd you hither

Remove you hence.

Petruchio: Alas, good Kate, I will not burden thee! For, knowing thee to be but young and light— **Katherine:** Too light for such a swain as you to catch;

And yet as heavy as my weight should be.

Petruchio: Should be! should—buzz! Katherine: Well taen, and like a buzzard.

Petruchio: O, slow-wing'd turtle, shall a buzzard take thee?

Katherine: Ay, for a turtle, as he takes a buzzard.

Petruchio: Come, come, you wasp; i' faith, you are too angry.

Katherine: If I be waspish, best beware my sting. **Petruchio:** My remedy is then to pluck it out. **Katherine:** Ay, if the fool could find it where it lies.

Petruchio: Who knows not where a wasp does wear his sting?

Katherine: In his tongue. **Petruchio:** Whose tongue?

Katherine: Yours, if you talk of tales; and so farewell.

Petruchio: Nay, come again, Good Kate; I am a gentleman.

Katherine: That I'll try. [She strikes him]

Petruchio: I swear I'll cuff you, if you strike again.

Katherine: So may you lose your arms. If you strike me, you are no gentleman; And if no gentleman, why then no arms.

Group 2

Petruchio: Nay, come, Kate, come; you must not look so sour.

Katherine: It is my fashion, when I see a crab.

Petruchio: Why, here's no crab; and therefore look not sour:

Katherine: There is, there is. **Petruchio:** Then show it me. **Katherine:** Had I a glass I would. **Petruchio:** What, you mean my face? **Katherine:** Well aim'd of such a young one.

Petruchio: Now, by Saint George, I am too young for you.

Katherine: Yet you are wither'd. **Petruchio:** 'Tis with cares. Katherine: I care not.

Petruchio: Nay, hear you, Kate—in sooth, you scape not so.

Katherine: I chafe you, if I tarry; let me go.

Petruchio: No, not a whit; I find you passing gentle. 'Twas told me you were rough, and coy, and sullen,

And now I find report a very liar;

For thou art pleasant, gamesome, passing courteous, But slow in speech, yet sweet as springtime flowers. Thou canst not frown, thou canst not look askance,

Nor bite the lip, as angry wenches will, Nor hast thou pleasure to be cross in talk; But thou with mildness entertain'st thy wooers; With gentle conference, soft and affable. Why does the world report that Kate doth limp?

O sland'rous world! Kate like the hazel-twig Is straight and slender, and as brown in hue As hazel-nuts, and sweeter than the kernels. O, let me see thee walk. Thou dost not halt.

Katherine: Go, fool, and whom thou keep'st command.

Petruchio: Did ever Dian so become a grove As Kate this chamber with her princely gait? O, be thou Dian, and let her be Kate;

And then let Kate be chaste, and Dian sportful!

Katherine: Where did you study all this goodly speech?

Petruchio: It is extempore, from my mother wit. Katherine: A witty mother! witless else her son. Petruchio: Marry, so I mean, sweet Katherine. And therefore, setting all this chat aside,

My Notes

Thus in plain terms: your father hath consented That you shall be my wife your dowry greed on; And will you, nill you, I will marry you.

Now, Kate, I am a husband for your turn;
For, by this light, whereby I see thy beauty,
Thy beauty that doth make me like thee well,
Thou must be married to no man but me;
For I am he am born to tame you, Kate,
And bring you from a wild Kate to a Kate
Conformable as other household Kates.

[Re-enter BAPTISTA, GREMIO, and TRANIO]
Here comes your father. Never make denial;
I must and will have Katherine to my wife.

Group 3

Act III, Scene II: Padua. Before BAPTISTA'S house

Baptista Minola: Is he come? Biondello: Why, no, sir. Baptista Minola: What then? Biondello: He is coming.

Baptista Minola: When will he be here?

Biondello: When he stands where I am and sees you there.

Tranio: But say, what to thine old news?

Biondello: Why, Petruchio is coming in a new hat and an old jerkin; a pair of old breeches thrice turn'd; a pair of boots that have been candle-cases, one buckled, another lac'd; an old rusty sword ta'en out of the town armoury, with a broken hilt, and chapeless; with two broken points; his horse hipp'd, with an old motley saddle and stirrups of no kindred . . .

Enter PETRUCHIO and GRUMIO

Petruchio: Come, where be these gallants? Who's at home?

Baptista Minola: You are welcome, sir. **Petruchio:** And yet I come not well. **Baptista Minola:** And yet you halt not.

Tranio: Not so well apparell'd

As I wish you were.

Petruchio: Were it better, I should rush in thus. But where is Kate? Where is my lovely bride? How does my father? Gentles, methinks you frown; And wherefore gaze this goodly company As if they saw some wondrous monument,

Some comet or unusual prodigy?

Baptista Minola: Why, sir, you know this is your wedding-day.

First were we sad, fearing you would not come;

Now sadder, that you come so unprovided.

Fie, doff this habit, shame to your estate,

An eye-sore to our solemn festival!

[after the wedding]

Enter PETRUCHIO, KATHERINE, BIANCA, BAPTISTA, HORTENSIO,

GRUMIO, and train

Petruchio: Gentlemen and friends, I thank you for your pains.

I know you think to dine with me to-day,

And have prepar'd great store of wedding cheer

But so it is—my haste doth call me hence,

And therefore here I mean to take my leave.

Baptista Minola: Is't possible you will away to-night?

Petruchio: I must away to-day before night come.

Make it no wonder; if you knew my business,

You would entreat me rather go than stay.

And, honest company, I thank you all

That have beheld me give away myself

To this most patient, sweet, and virtuous wife.

Dine with my father, drink a health to me.

For I must hence; and farewell to you all.

Group 4

Tranio: Let us entreat you stay till after dinner.

Petruchio: It may not be.

Gremio: Let me entreat you.

Petruchio: It cannot be.

Katherine: Let me entreat you.

Petruchio: I am content.

Katherine: Are you content to stay?

Petruchio: I am content you shall entreat me stay;

But yet not stay, entreat me how you can.

Katherine: Now, if you love me, stay.

Petruchio: Grumio, my horse.

Grumio: Ay, sir, they be ready; the oats have eaten the horses.

Katherine: Nay, then,

Do what thou canst, I will not go to-day;

No, nor to-morrow, not till I please myself.

The door is open, sir; there lies your way;

You may be jogging whiles your boots are green;

For me, I'll not be gone till I please myself.

My Notes

'Tis like you'll prove a jolly surly groom That take it on you at the first so roundly.

Petruchio: O Kate, content thee; prithee be not angry.

Katherine: I will be angry; what hast thou to do?

Father, be quiet; he shall stay my leisure.

Gremio: Ay, marry, sir, now it begins to work.

Katherine: Gentlemen, forward to the bridal dinner.

I see a woman may be made a fool If she had not a spirit to resist.

Petruchio: They shall go forward, Kate, at thy command.

Obey the bride, you that attend on her;

Go to the feast, revel and domineer,

Carouse full measure;

Be mad and merry, or go hang yourselves.

But for my bonny Kate, she must with me.

Nay, look not big, nor stamp, nor stare, nor fret;

I will be master of what is mine own—

She is my goods, my chattels, she is my house,

My household stuff, my field, my barn,

My horse, my ox, my ass, my anything,

And here she stands; touch her whoever dare;

I'll bring mine action on the proudest he

That stops my way in Padua. Grumio,

Draw forth thy weapon; we are beset with thieves;

Rescue thy mistress, if thou be a man.

Fear not, sweet wench; they shall not touch thee, Kate;

I'll buckler thee against a million.

Exit PETRUCHIO, KATHERINE, and GRUMIO

Group 5

Baptista Minola: Nay, let them go, a couple of quiet ones.

Gremio: Went they not quickly, I should die with laughing.

Tranio: Of all mad matches, never was the like.

Lucentio: Mistress, what's your opinion of your sister?

Bianca: That, being mad herself, she's madly mated.

Gremio: I warrant him, Petruchio is Kated.

Act IV, Scene I: PETRUCHIO'S country house

Enter PETRUCHIO and KATHERINE

Petruchio: Where be these knaves? What, no man at door To hold my stirrup nor to take my horse! Where is Nathaniel, Gregory, Philip?

Servants: Here, here, sir; here, sir.

Petruchio: Here, sir! here, sir! here, sir! here, sir! You logger-headed and unpolish'd grooms! What, no attendance? no regard? no duty? Where is the foolish knave I sent before? **Grumio:** Here, sir: as foolish as I was before.

Petruchio: YOU peasant swain! You malt-horse drudge!

Go, rascals, go and fetch my supper in. [Exit some of the SERVINGMEN] [Sings] Where is the life that late I led? Where are those—

Sit down, Kate, and welcome.

Katherine: Patience, I pray you; 'twas a fault unwilling.

Petruchio: A beetle-headed, flap-ear'd knave! Come, Kate, sit down; I know you have a stomach. Will you give thanks, sweet Kate, or else shall I?

What's this? Mutton? First Servant: Ay.

Petruchio: Who brought it?

Peter: I.

Petruchio: 'Tis burnt; and so is all the meat. What dogs are these? Where is the rascal cook? How durst you villains bring it from the dresser And serve it thus to me that love it not? There, take it to you, trenchers, cups, and all; [Throws the meat, etc., at them] You heedless joltheads and unmanner'd slaves! What, do you grumble? I'll be with you straight. [Exit SERVANTS]

Katherine: I pray you, husband, be not so disquiet; The meat was well, if you were so contented.

Petruchio: I tell thee, Kate, 'twas burnt and dried away, And I expressly am forbid to touch it; For it engenders choler, planteth anger; And better 'twere that both of us did fast, Since, of ourselves, ourselves are choleric, Than feed it with such over-roasted flesh. Be patient; to-morrow 't shall be mended. And for this night we'll fast for company. [Exit]

,	

My Notes

Group 6

Re-enter SERVANTS severally

Nathaniel: Peter, didst ever see the like?

Peter: He kills her in her own humour.

Re-enter PETRUCHIO

Petruchio: Thus have I politicly begun my reign,

And 'tis my hope to end successfully.

My falcon now is sharp and passing empty.

And till she stoop she must not be full-gorg'd,

She eat no meat to-day, nor none shall eat;

Last night she slept not, nor to-night she shall not;

As with the meat, some undeserved fault

I'll find about the making of the bed;

And here I'll fling the pillow, there the bolster,

This way the coverlet, another way the sheets;

Ay, and amid this hurly I intend

That all is done in reverend care of her—

And, in conclusion, she shall watch all night;

And if she chance to nod I'll rail and brawl

And with the clamour keep her still awake.

This is a way to kill a wife with kindness,

And thus I'll curb her mad and headstrong humour.

He that knows better how to tame a shrew,

Now let him speak; 'tis charity to show. [Exit]

Act IV, Scene III: PETRUCHIO'S house

Enter KATHERINE and GRUMIO

Katherine: The more my wrong, the more his spite appears.

What, did he marry me to famish me?

Beggars that come unto my father's door

Upon entreaty have a present alms;

If not, elsewhere they meet with charity;

But I, who never knew how to entreat,

Nor never needed that I should entreat,

Am starv'd for meat, giddy for lack of sleep;

With oaths kept waking, and with brawling fed;

And that which spites me more than all these wants—

He does it under name of perfect love;

As who should say, if I should sleep or eat,

'Twere deadly sickness or else present death.

I prithee go and get me some repast;

I care not what, so it be wholesome food.

Group 7

Enter PETRUCHIO, and HORTENSIO with meat

Petruchio: How fares my Kate? What, sweeting, all amort?

Hortensio: Mistress, what cheer? Katherine: Faith, as cold as can be.

Petruchio: Pluck up thy spirits, look cheerfully upon me.

Here, love, thou seest how diligent I am, To dress thy meat myself, and bring it thee. I am sure, sweet Kate, this kindness merits thanks.

What, not a word? Nay, then thou lov'st it not,

And all my pains is sorted to no proof.

Here, take away this dish.

Katherine: I pray you, let it stand.

Petruchio: The poorest service is repaid with thanks;

And so shall mine, before you touch the meat.

Katherine: I thank you, sir.

Hortensio: Signior Petruchio, fie! you are to blame.

Come, Mistress Kate, I'll bear you company.

Petruchio: [Aside] Eat it up all, Hortensio, if thou lovest me.—

Much good do it unto thy gentle heart! Kate, eat apace. And now, my honey love, Will we return unto thy father's house And revel it as bravely as the best,

With silken coats and caps, and golden rings,

With ruffs and cuffs and farthingales and things, With scarfs and fans and double change of brav'ry.

With amber bracelets, beads, and all this knav'ry.

What, hast thou din'd? The tailor stays thy leisure,

To deck thy body with his ruffling treasure.

[Petruchio tempts Kate with fancy clothing and accessories and then takes it all away—claiming that it is not good enough.]

Petruchio: Well, come, my Kate; we will unto your father's

Even in these honest mean habiliments:

Our purses shall be proud, our garments poor;

For 'tis the mind that makes the body rich;

And as the sun breaks through the darkest clouds,

So honour peereth in the meanest habit.

What, is the jay more precious than the lark

Because his feathers are more beautiful?

Or is the adder better than the eel

Because his painted skin contents the eye?

O no, good Kate; neither art thou the worse

My Notes

For this poor furniture and mean array. If thou account'st it shame, lay it on me; And therefore frolic; we will hence forthwith To feast and sport us at thy father's house...

Group 8

Act IV, Scene V: A public road

Enter PETRUCHIO, KATHERINE, HORTENSIO, and SERVANTS

Petruchio: Come on, a God's name; once more toward our father's.

Good Lord, how bright and goodly shines the moon! **Katherine:** The moon? The sun! It is not moonlight now.

Petruchio: I say it is the moon that shines so bright. **Katherine:** I know it is the sun that shines so bright.

Petruchio: Now by my mother's son, and that's myself,

It shall be moon, or star, or what I list, Or ere I journey to your father's house. Go on and fetch our horses back again.

Evermore cross'd and cross'd; nothing but cross'd! **Hortensio:** Say as he says, or we shall never go.

Katherine: Forward, I pray, since we have come so far,

And be it moon, or sun, or what you please; And if you please to call it a rush-candle, Henceforth I vow it shall be so for me.

Petruchio: I say it is the moon. **Katherine:** I know it is the moon.

Petruchio: Nay, then you lie; it is the blessed sun.

Katherine: Then, God be bless'd, it is the blessed sun;

But sun it is not, when you say it is not; And the moon changes even as your mind. What you will have it nam'd, even that it is, And so it shall be so for Katherine.

Hortensio: Petruchio, go thy ways, the field is won.

Act V, Scene II: LUCENTIO'S house

Enter BAPTISTA, VINCENTIO, GREMIO, the PEDANT, LUCENTIO, BIANCA, PETRUCHIO, KATHERINE, HORTENSIO, and WIDOW. The SERVINGMEN with TRANIO, BIONDELLO, and GRUMIO, bringing in a banquet [after Bianca's wedding to Lucentio].

Baptista Minola: Now, in good sadness, son Petruchio, I think thou hast the veriest shrew of all.

M., N.

© 2018 College Board. All rights reserved.

Petruchio: Well, I say no; and therefore, for assurance, Let's each one send unto his wife, And he whose wife is most obedient, To come at first when he doth send for her, Shall win the wager which we will propose. Hortensio: Content. What's the wager?

Lucentio: Twenty crowns. Petruchio: Twenty crowns?

I'll venture so much of my hawk or hound, But twenty times so much upon my wife.

Lucentio: A hundred then. Hortensio: Content.

Petruchio: A match! 'tis done.

[Petruchio wins the bet: Katherine proves to be the most obedient wife.]

Lucentio: Here is a wonder, if you talk of a wonder. Hortensio: And so it is. I wonder what it bodes.

Petruchio: Marry, peace it bodes, and love, and quiet life,

An awful rule, and right supremacy;

And, to be short, what not that's sweet and happy. Baptista Minola: Now fair befall thee, good Petruchio!

The wager thou hast won; and I will add Unto their losses twenty thousand crowns; Another dowry to another daughter, For she is chang'd, as she had never been.

SCORING GUIDE

_	SCORING GUIDE						
	Scoring Criteria	Exemplary	Proficient	Emerging	Incomplete		
	Ideas	The performance • demonstrates a deep understanding of a scene and characters • uses a variety of physical and visual elements (facial expressions, movement, props or background sounds/images) effectively • shows evidence of extensive planning, rehearsal, and reflection.	The performance • demonstrates an adequate understanding of a scene and characters • uses some physical and visual elements (facial expressions, movement, props or background sounds/ images) to convey meaning • shows evidence of sufficient planning, rehearsal, and reflection.	The performance • demonstrates a partial or flawed understanding of a scene and characters • uses distracting or basic physical and visual elements (facial expressions, movement, props or background sounds/images) • shows evidence of ineffective or insufficient planning, rehearsal, and reflection.	The performance • demonstrates little or no understanding of a scene and characters • lacks physical and/or visual elements • does not show evidence of planning, rehearsal, and reflection.		
	Structure	The performance • demonstrates strong evidence of collaboration • depicts a significant scene with a clear beginning, middle, and end • provides an engaging introduction and conclusion.	The performance • demonstrates adequate evidence of collaboration • depicts a scene with a beginning, middle, and end • provides an introduction and conclusion.	The performance • demonstrates uneven or ineffective collaboration • depicts a scene with an unclear beginning, middle, and/or end • provides a weak introduction and/or conclusion.	The performance • demonstrates a failure to collaborate • depicts a scene that is too short • lacks an introduction and/or conclusion.		
	Use of Language	The performer • demonstrates effective oral interpretation skills, including eye contact, volume, rate, inflection, tone, and rhythm • uses punctuation cues (periods, commas, semi- colons, dashes, exclamation points) accurately and consistently to inform vocal delivery.	The performer • demonstrates adequate oral interpretation skills, including eye contact, volume, rate, inflection, tone, and rhythm • uses some punctuation cues (periods, commas, semicolons, dashes, exclamation points) to inform vocal delivery.	The performer • demonstrates inadequate oral interpretation skills • uses punctuation cues (periods, commas, semi- colons, dashes, exclamation points) unevenly or inconsistently.	The performer • demonstrates flawed or ineffective oral interpretation skills • does not recognize punctuation cues, or uses them incorrectly.		